## Appendix A

## Pre-service English Teacher's Utterance

## Videos of Pre-service English teacher A

Types of Language Style	Teacher's Utterance					
Frozen style	-					
	1. Assalamu'alaikum warahmatullahi wabarakatuh.					
	Good morning everybody.					
	2. Ok, and now we are going to learn English and					
	exactly for class twelve.					
	3. And this is the first meeting, so we can learn in					
	chapter one.					
	4. And the title for chapter one is "I can assist you with					
Formal Style	that".					
	5. Offering help is an expression that used to offer					
	help to someone.					
	6. Ok, there is dialogue or conversation between Dera					
	and Liam.					
	7. Ok, that's all for me. Thank you					
	tsummassalamu'alaikum warahmatullahi					
	wabarakatuh					
Consultative Style	8. Ok, by the title it, can you guess what we learn					
Consultative Style	today?					

Casual Style	9. Ok, let's check it out.
Intimate Style	-

Types of Language Style	Teacher's Utterance							
Frozen style	-							
	1. Assalamu'alaikum warahmatullahi wabarakatuh.							
	Good morning students.							
	2. But, there is problem in writing.							
	3. But, before we are going to continue to study about							
Formal Style	simple present tense, we have to know pronoun.							
	4. Ok, that's all for today, I hope this video is usefull							
	for you.							
	5. That's all for today. Thank you							
	wassalamu'alaikum warahmatullahi wabarakatuh.							
	<ul><li>6. Ok, before we start our lesson today, let's say basmalah together.</li><li>7. How are you in this morning? I'm fine too thank</li></ul>							
Consultative Style	you							
	8. Well, do you remembered what is the material last							
	week? About caption.							
	9. Who is him?							

Casual Style	-
Intimate Style	-

Types of Language Style	Teacher's Utterance					
Frozen style	-					
	1. Assalamu'alaikum warahamtullahi wabarakatuh.					
	Good morning students.					
	2. Hopefully you are in good condition.					
	3. Ok, I will give you a picture.					
	4. Because you are in the end of this senior l					
	school, and after that you will be graduating and					
	entering the university.					
Formal Style	5. We will start the function. So, job application letter					
	has three functions.					
	6. The first one is as a written proof when applying for					
	a job.					
	7. And the second is as a means of communication					
	8. And the last one is as a consideration for applier.					
	9. And the second is objective statement					
	10. And the last is other information.					

11. And now, we are in the end of this lesson. So, I have to conclude the material today.12. And the lesson today is about job application letter, there are definition, functions, parts, and in the parts there are two parts, the first is cover letter and the second is resume13. And in the cover letter there are elements and language features14. There are four tenses, the first is present continous tense, the second is present perfect tense, the third is simple present tense and the last one is past tense.15. Ok, I hope this video is usefull for you.16. How are you in this morning?17. Ok, before we start our lesson today, let's say basmalah together.18. Can you guess what will we learn today?19. So, what's next? The next is you will apply a job.20. So, job application letter has the function.21. Let's move to the parts.22. So, I have to conclude the material today23. And if you don't understand you can contact me, and		
12. And the lesson today is about job application letter, there are definition, functions, parts, and in the parts there are two parts, the first is cover letter and the second is resume13. And in the cover letter there are elements and language features14. There are four tenses, the first is present continous tense, the second is present perfect tense, the third is simple present tense and the last one is past tense. 15. Ok, I hope this video is usefull for you.16. How are you in this morning?17. Ok, before we start our lesson today, let's say basmalah together.18. Can you guess what will we learn today?19. So, what's next? The next is you will apply a job. 20. So, job application letter has the function. 21. Let's move to the parts. 22. So, I have to conclude the material today		11. And now, we are in the end of this lesson. So, I have
Consultative Style16. How are you in this morning? 17. Ok, before we start our lesson today, let's say basmalah together.18. Can you guess what will we learn today?19. So, what's next? The next is you will apply a job. 20. So, job application letter has the function. 21. Let's move to the parts. 22. So, I have to conclude the material today		to conclude the material today.
Consultative Style13. And in the cover letter there are elements and language features14. There are four tenses, the first is present continous tense, the second is present perfect tense, the third is simple present tense and the last one is past tense.15. Ok, I hope this video is usefull for you.16. How are you in this morning?17. Ok, before we start our lesson today, let's say basmalah together.18. Can you guess what will we learn today?19. So, what's next? The next is you will apply a job.20. So, job application letter has the function.21. Let's move to the parts.22. So, I have to conclude the material today		12. And the lesson today is about job application letter,
second is resume13. And in the cover letter there are elements and language features14. There are four tenses, the first is present continous tense, the second is present perfect tense, the third is simple present tense and the last one is past tense.15. Ok, I hope this video is usefull for you.16. How are you in this morning?17. Ok, before we start our lesson today, let's say basmalah together.18. Can you guess what will we learn today?20. So, job application letter has the function.21. Let's move to the parts.22. So, I have to conclude the material today		there are definition, functions, parts, and in the parts
13. And in the cover letter there are elements and language features14. There are four tenses, the first is present continous tense, the second is present perfect tense, the third is simple present tense and the last one is past tense.15. Ok, I hope this video is usefull for you.16. How are you in this morning?17. Ok, before we start our lesson today, let's say basmalah together.18. Can you guess what will we learn today?19. So, what's next? The next is you will apply a job.20. So, job application letter has the function.21. Let's move to the parts.22. So, I have to conclude the material today		there are two parts, the first is cover letter and the
Ianguage features14. There are four tenses, the first is present continous tense, the second is present perfect tense, the third is simple present tense and the last one is past tense.15. Ok, I hope this video is usefull for you.16. How are you in this morning?17. Ok, before we start our lesson today, let's say basmalah together.18. Can you guess what will we learn today?19. So, what's next? The next is you will apply a job.20. So, job application letter has the function.21. Let's move to the parts.22. So, I have to conclude the material today		second is resume
14. There are four tenses, the first is present continous tense, the second is present perfect tense, the third is simple present tense and the last one is past tense.15. Ok, I hope this video is usefull for you.16. How are you in this morning?17. Ok, before we start our lesson today, let's say basmalah together.18. Can you guess what will we learn today?19. So, what's next? The next is you will apply a job.20. So, job application letter has the function.21. Let's move to the parts.22. So, I have to conclude the material today		13. And in the cover letter there are elements and
Consultative Style16. How are you in this morning?17. Ok, before we start our lesson today, let's say basmalah together.18. Can you guess what will we learn today?19. So, what's next? The next is you will apply a job.20. So, job application letter has the function.21. Let's move to the parts.22. So, I have to conclude the material today		language features
Consultative Style16. How are you in this morning?17. Ok, before we start our lesson today, let's say basmalah together.18. Can you guess what will we learn today?19. So, what's next? The next is you will apply a job.20. So, job application letter has the function.21. Let's move to the parts.22. So, I have to conclude the material today		14. There are four tenses, the first is present continous
Consultative Style15. Ok, I hope this video is usefull for you.16. How are you in this morning?17. Ok, before we start our lesson today, let's say basmalah together.18. Can you guess what will we learn today?19. So, what's next? The next is you will apply a job.20. So, job application letter has the function.21. Let's move to the parts.22. So, I have to conclude the material today		tense, the second is present perfect tense, the third
Consultative Style16. How are you in this morning?17. Ok, before we start our lesson today, let's say basmalah together.18. Can you guess what will we learn today?19. So, what's next? The next is you will apply a job.20. So, job application letter has the function.21. Let's move to the parts.22. So, I have to conclude the material today		is simple present tense and the last one is past tense.
Consultative Style17. Ok, before we start our lesson today, let's say basmalah together.18. Can you guess what will we learn today?19. So, what's next? The next is you will apply a job.20. So, job application letter has the function.21. Let's move to the parts.22. So, I have to conclude the material today		15. Ok, I hope this video is usefull for you.
Consultative Stylebasmalah together.18. Can you guess what will we learn today?19. So, what's next? The next is you will apply a job.20. So, job application letter has the function.21. Let's move to the parts.22. So, I have to conclude the material today		16. How are you in this morning?
basmalah together.18. Can you guess what will we learn today?19. So, what's next? The next is you will apply a job.20. So, job application letter has the function.21. Let's move to the parts.22. So, I have to conclude the material today	Consultative Style	17. Ok, before we start our lesson today, let's say
19. So, what's next? The next is you will apply a job.20. So, job application letter has the function.21. Let's move to the parts.22. So, I have to conclude the material today		basmalah together.
Casual Style20. So, job application letter has the function.21. Let's move to the parts.22. So, I have to conclude the material today		18. Can you guess what will we learn today?
Casual Style21. Let's move to the parts.22. So, I have to conclude the material today		19. So, what's next? The next is you will apply a job.
Casual Style 22. So, I have to conclude the material today		20. So, job application letter has the function.
22. So, I have to conclude the material today	Casual Style	21. Let's move to the parts.
23. And if you don't understand you can contact me, and		22. So, I have to conclude the material today
		23. And if you don't understand you can contact me, and
don't forget to study, study, and study. Ok, thank		don't forget to study, study, and study. Ok, thank

	you wassalamualaikum warahmatullah							
	wabarakatuh							
Intimate Style	-							

Types of Language Style	Teacher's Utterance					
Frozen style	-					
	1. Assalamu'alaikum warahmatullahi wabarakatuh.					
	Good morning students					
	2. Hopefully you are in the good healthy.					
	3. Ok, now we are going to learn about English and					
	the topic today is pronouns.					
Formal Style	4. Ok, we are in the end of this lesson today.					
Formai Style	5. So I have to conclude this material today					
	6. And the material today is about pronouns and there					
	are four pronouns, the first is subject pronoun, the					
	second is object pronoun, the third is possessive					
	adjective and the last is possessive pronoun					
	7. So, the last I want to say thank you.					
	8. How are you in this morning?					
Consultative Style	9. So, before we start our lesson today, let's say					
	basmalah together					

	10. What is pronouns in Indonesia?
	11. I hope the video is usefull for you, and if you don't
Casual Style	understand you can contact me in my number and
Casual Style	then you can contact me in my instagram
	12. And I'm so sorry if I have mistake
Intimate Style	-

Types of Language Style	Teacher's Utterance					
Frozen style	-					
Formal Style	<ul> <li>Assalamu'alaikum warahmatullahi wabarakatuh. Good morning students.</li> <li>Hopefully you are in the good healthy.</li> <li>Today we are going to learn English.</li> <li>Ok, before I mention the topic, I will give you a video, beacause this video will show a clue about the topic today.</li> <li>So, today we are going to learn news.</li> <li>And specifically is news item text. Ok, today we are going to learn news item text</li> </ul>					
	<ol> <li>The function of news item text is to inform the readers, viewers, or listeners about the event of the</li> </ol>					

	day which are considered as important, interesting,						
	day which are considered as important, interesting,						
	suprising, and news worthy						
	8. Ok, after we know the function of news item text.						
	<ul><li>9. And the second is elaboration or background event</li><li>10. So, we are in the end of this lesson today. So, I have</li></ul>						
	to conclude this material today.						
	11. And today we have learnt about news item text						
	12. And the function of news item text is to inform						
	readers, viewers, or listeners about the event of the						
	day which are considered as important, interesting,						
	surprising, and newsworthy						
	13. And then, the second is about generic structure there						
	are main event or newsworthy event, the second is						
	elaboration or background event and the last is						
	source						
	14. Ok, that's all for today.						
	15. How are you in this morning?						
	16. What we are going to learn today? English? Yes, of						
Consultative Style	course.						
	17. So, what is the topic?						
	18. So, do you know the functions of news item text?						
Casual Style	19. Let's move to the generic structure.						

	20. See	you	next	time	and	thank	you
	wassalamu'alaikum warahamatullahi wabarakatuh.						
Intimate Style	-						

# Videos of Pre-service English teacher B

Types of Language Style	Teacher's Utterance
Frozen style	-
	1. Good morning.
	2. Hopefully you are always healthy.
	3. Today is our first meeting.
	4. So I will make the material is easy to understand.
	5. Ok, I will give you some clues of our topic today.
	6. Ok, our topic today is asking and giving advice.
	7. Before we continue to our material, I will inform you
Formal Style	some important things of our topic today.
	8. It's about the chapter and then the objectives of our
	topic today.
	9. So, I will show you the examples or the explanation
	of asking and giving advice
	10. Ok, then, in daily life, we often meet to the people,
	or even ourself need advices from other people to get
	the best of our clothes for example.

	11. Ok, I think the time is almost over.
	12. So, I will inform you that you will have homework
	for the these topic today
	13. And I will send the homework in our Whatsapp
	group
	14. The homework is not too easy and too difficult, and
	I think it's in the medium level, and you can finish it
	not too long.
	15. So, before I close about today's lesson.
	16. I want to conclude about the material today
	17. So, we have learnt about asking and giving advice.
	18. So, today we have learnt about the examples, how to
	ask, and give advice to other people.
	19. I want to say something, and it's about don't forget
	to always study hard at home, stay safe and stay
	healthy. Ok?
	20. And then, the last I say wassalamu'alaikum
	warahmatullahi wabarakatuh.
	21. How are you today?
Consultative Style	22. Before we start our lesson today. Can you guess
	what our topic today is? No? You can't guess?

	23. Ok, after I give you those clues, can you guess what
	our topic today is?
	24. Hi everyone.
Casual Style	25. So, stay tune and don't forget to do your homework,
	ok?
Intimate Style	-

Types of Language Style	<b>Teacher's Utterance</b>	
Frozen style	-	
	1. Good morning.	
	2. Hopefully you are always healthy.	
	3. Today is our second meeting, and before we begin	
Formal Style	to our material today, I want to ask you something	
	4. Ok, we have learnt about asking and giving advice.	
	5. Ok, for asking advice you can say "can I talk to you?	
	I need your advice about something.	
	6. And for giving or making advice you can say, "you	
	should wear something warmer or jus put it on	
	jacket" Ok, great.	
	7. And it's about the sentence a bit similar to our	
	previous topic.	

8. Ok, our topic today is asking and giving opinion
9. As I said before, advice and opinion are a bit similar,
but those are actually different
10. So I will show you the examples of asking and
giving opinion
11. So, our topic today is a bit similar to our previous
topic
12. Ok, I will explain about it.
13. Advice is a recommendation or a suggestion about
something that we offer to them to get the best and
for opinion is about that we share our thought about
something without giving any recommendation or
suggestion to other people
14. I think the time is almost over.
15. So, before I close about today's meeting.
16. So I will conclude about today's material.
17. So, we have learnt about asking and giving opinion
which is similar to asking and giving advice
18. But those are actually different.
19. It can simply like advice is we offer
recommendation or a suggestion to someone about
the best things.

	20. And for opinion is we share about our thought
	without giving any recommendation or suggestion to
	someone.
	21. I will give you the keywords about the difference
	between advice and opinion.
	22. So, don't forget to always study hard.
	23. And for the one who didn't do the homework, please
	do it before the deadline is over.
	24. And don't forget to submit it on my Whatsapp
	contact.
	25. And then, stay at home, stay safe, and stay healthy.
	26. So, the last I say wassalamu'alaikum
	warahamatullahi wabarkatuh
	27. How are you today?
	28. Then, before we continue to our material, can you
	mention the examples of asking and giving advice?
	29. So, did you realize that I have given a clue of our
Consultative Style	topic today?
	30. So, what is our topic today?
	31. So, do you know the different between advice and
	opinion? No?
	32. And just contact me personally, ok?

Casual Style	33. Hi everyone.
Intimate Style	-

Types of Language Style	Teacher's Utterance
Frozen style	-
	1. Good morning.
	2. So, today is our third meeting.
	3. Ok, for the first meeting we have learnt about
	asking and giving advice and for the second
	meeting we have learnt about asking and giving
	opinion, ok, good.
	4. Ok, for advice it means we offer or give about
Formal Style	something of our thought to someone with giving
	some recommendations or suggestion.
	5. And for opinion it means that we offer or give about
	something or our thought without giving any
	recommendation or suggestion.
	6. Ok, i will give you some clues of our topic today.
	Its like u give to someone a piece of paper or
	something like a text or message to someone or its

like you talk to somenoe to join to your party or
your event
7. Ok, our topic today is about invitation.
8. So, today we are going to learn about inviting
someone accepting an invitation and declining an
invitation.
9. So, for the first one I will show you the examples
of inviting someone.
10. So, the next is about examples of accepting an
invitation.
11. And the next one the examples of declining an
invitation.
12. So, I will show you the examples of formal and
informal invitation.
13. The first one is about formal invitation
14. So, the next one is the examples of informal
invitation.
15. So, I will explain to you about two types of
invitation those are formal and informal. For formal
invitation it called bussiness invitation. This type of
invitation is written in formal tone, it maybe written
by organization or a person, it maybe about a

meeting, conference, seminar, interview, training, etc.

- 16. And the second is personal invitation for informal invitation. This type of invitations are sent to friends, family members, relatives, neighbors, etc. For occassion, such as wedding, birthday party, anniversary, and baby shower it can be either formal or informal.
- 17. So, I think the time is almost over, so I will conclude about today's material. So, today we have learnt about invitation and those are about inviting someone, accepting an invitation, and declining an invitation.
- 18. And there are two types of invitations those are formal invitation and informal invitation. And then when we want to accept or decline about someone's invitation we have to do it politely. And don't make them who invite us to their event and then they become sad or something else, so we have to do it politely
- 19. So, I think the time is over and then, stay at home, stay safe and always stay healthy okay, and then the

	last I say wassalamu'alaikum warahmatullahi
	wabarakatuh
	20. How are you today?
	21. And before we continue to our material today, do
	you remember what we have learnt in two previous
	meeting?
Consultative Style	22. Ok. Then, can you mention the difference between
	advice and opinion?
	23. Then, before we begin to our lesson today, can you
	guess what our topic today is? No?
	24. So, can you guess what our topic today is?
Cognal Style	25. Hi everyone.
Casual Style	26. Hopefully you are always healthy, okay?
Intimate Style	-

Types of Language Style	Teacher's Utterance
Frozen style	-
	<ol> <li>Good morning.</li> <li>So, today is our fifth meeting, so it means that we</li> </ol>
Formal Style	have only one more meeting and it will be the last
	meeting of our online learning with me.

3.	Ok, we have learnt about personal letters
4.	Ok, we will learn about cause and effect.
5.	And I have given you a homework to create your
	own letter. And many of you have been submitted
	your homework and the result or the score of your
	homework are great actually. And then today we
	will learn a new lesson.
6.	Ok, I will give you some clues of our material
	today. Its like two things that combinate each other
	action and reaction, the one its like before and the
	one its like after.
7.	Ok, now I will show you the example of expressing
	causes.
8.	And then I will show you the example of expressing
	effects.
9.	Ok, then I will show you some other ways to link
	causes with effects
10	. Ok, because the time is almost over, so I will
	conclude about the material today, so today we have
	learnt about cause and effect. Cause and effect are
	the combinations of action and reaction and those
	two things are related each other and its like

	something before and after, and the one is happens
	in before and the one is happens in after
	11. So, don't forget to study hard, stay healthy, stay
	safe, and always stay at home. The last I say
	wassalamu'alaikum warahmatullahi wabarakatuh.
	12. How are you today?
Consultative Style	13. Ok, then before we continue to our material today,
	do you remember what we have learnt in the fourth
	meeting?
	14. And can you guess what we will learn today? No?
	15. So, can you guess what we will learn today?
Casual Style	16. Hi everyone.
	17. Hopefully you are always healthy, okay?
	18. But don't be sad everyone cause we still have much
	time to have fun
	19. So, check it out.
Intimate Style	-

Types of Language Style	Teacher's Utterance
Frozen style	-
Formal Style	1. Good morning.

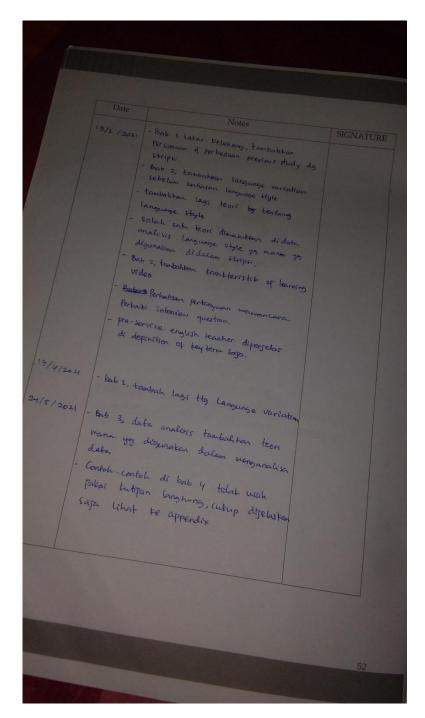
2.	So, today is our sixth meeting, so it means that this
	is our last meeting in online learning with me.
3.	Ok, we have learnt about cause and effect.
4.	Ok, cause and effect is a combination or action and
	reaction and those two things are related each other.
5.	And its like before after combination that the one is
	happen as before and the one is happen as after.
6.	Ok, I will give you some clues of our material
	today. It's like a bit similar to our previous meeting
	about cause and effect, but it's like longer sentence
	and maybe in a paragraph form and then, it shows
	more detail about something.
7.	Ok, today we will learn about explanation text.
8.	Ok, now I will show you the examples of expressing
	of demending explanation and correcting yourself.
9.	Ok, next I will show you the examples of paragraph
	in explanation text.
10	. So, for the next I will show you about important
	things in explanation text.
11.	. And then, because the time is almost over, so I will
	conclude about the material today.
12	. Today we have learnt about explanation text and
	it's a bit similar to cause and effect but it's longer

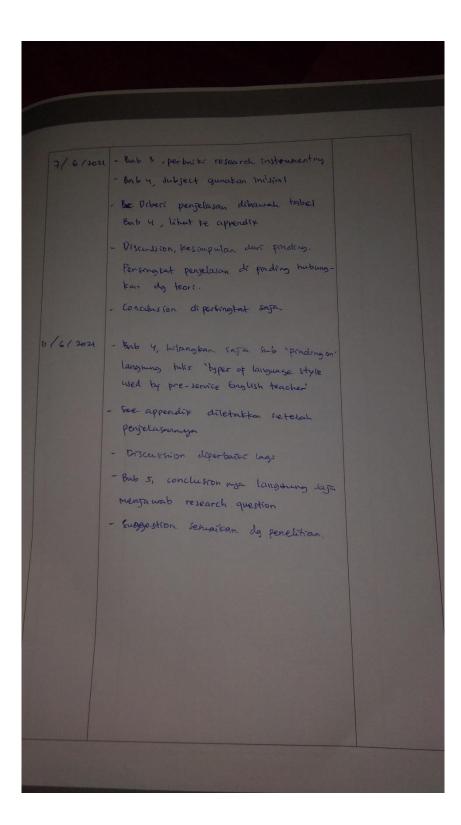
Γ	Τ
	sentence and it can be a paragraph in some case, and
	for explanation text, it appears in detail to explain
	about something and usually it focus on the process
	of natural disaster.
	13. How are you?
	14. So, before we begin to our material today. Do you
	remember what we have learnt in fifth meeting?
Committative Stale	15. Can you explain directly what does mean cause and
Consultative Style	effect?
	16. Ok, then, can you guess what we will learn today?
	No?
	17. So, can you guess what we will learn today?
Casual Style	18. Hi everyone.
	19. Hopefully you are always healthy, okay?
	20. So, check it out.
	21. But don't be sad everyone because we have more
	more more other times to have fun together
	22. Ok, because this is our last meeting so I will say
	thank you so much for your attention in our online
	learning.
	23. And then thank you so much for being great students
	for me. Its really touch my heart a lot.
	1

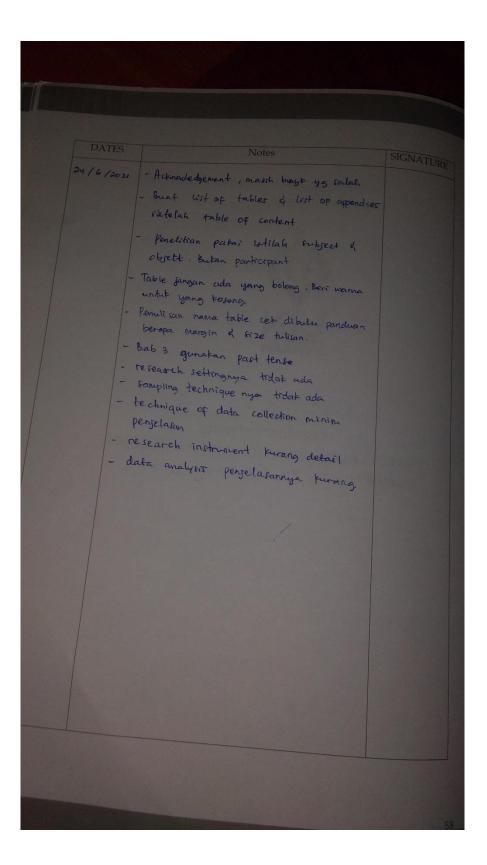
	24. And then don't forget to study hard, stay at home,
	stay safe and always stay healthy. Okay? And then
	the last I say wassalamu'alaikum warahmatullahi
	wabarakatuh
Intimate Style	-

#### Appendix B

#### **Note Consultation**







#### **CURRICULUM VITAE**

#### I. Personal Details

Name	: Noor Syifa Illati	
Place and Date of Birth : Samuda, August 2 <sup>nd</sup> 1997		
Gender	: Female	
Marital Status	: Single	
Religion	: Islam	
Nationality	: Indonesia	
Parents	: Mirhan and Rusmini	
Siblings	: Siti Afifah and Haura Rizqina	

#### II. Formal Educational Background

2002 - 2003	: Pembina Kindergarten Samuda (TK Pembina Samuda)
2003 - 2004	: State Elementary School of Basirih Hilir 1 Samuda (SDN 1 Basirih Hilir Samuda)
2004 - 2009	: State Elementary School of Mentawa Baru Hulu 3 Sampit (SDN 3 Mentawa Baru Hulu Sampit)
2009 - 2012	: State Islamic Junior High School Sampit (MTsN Sampit)
2012 - 2016	: Senior High School Darul Hijrah for Female Banjarbaru (SMA Darul Hijrah Putri Banjarbaru)
2016 - 2021	: English Education Department of Antasari State Islamic University Banjarmasin

## III. Organization Experience

2017 - 2019	: Musyrifah of Ma'had al-Jami'ah Antasari
	State Islamic University Banjarmasin

Banjarmasin, Juli 2021