#### APPENDICES

### Appendix A: Transliteration

Al- Qur'an Surah al-Mujadilah verse 11

Transliteration	English Translation	Indonesian Translation
Yā ayyuhallażīna	O you who have believed, when	Wahai orang-orang
āmanū izā qīla lakum	you are told, "Space yourselves"	yang beriman, apabila
tafassahu fil-majālisi	in assemblies, then make space;	dikatakan kepadamu
fafsaḥụ yafsaḥillāhu	Allah will make space for you.	"Berilah kelapangan
lakum, wa izā	And when you are told, "Arise,"	di dalam majelis-
qīlansyuzu fansyuzu	then arise; Allah will raise those	majelis, "
yarfa'illāhullażīna	who have believed among you and	lapangkanlah, niscaya
āmanų mingkum	those who were given knowledge,	Allah akan memberi
wallażīna utul-'ilma	by degrees. And Allah is	kelapangan untukmu.
darajāt, wallāhu bimā	Acquainted with what you do.	Apabila dikatakan,
ta'maluna khabīr		"Berdirilah," (kamu)
		berdirilah. Allah
		niscaya akan
		mengangkat orang-
		orang yang beriman
		di antaramu dan
		orang-orang yang
		diberi ilmu beberapa
		derajat. Allah
		Mahateliti terhadap
		apa yang kamu
		kerjakan.

### Appendix B: Research Letter

	AN AGAMA REPUBLIK INDONESIA RSITAS ISLAM NEGERI ANTASARI ITAS TARBIYAH DAN KEGURUAN Jenderal Ahmad Yani KM. 4,5 Banjamasin ni (0511) 3253939 Faksimile (0511) 3274492				
UIN Email: ftk@uin-antasari.ac.id Web: www.ftk.uin-antasari.ac.id					
<u>SURAT RISET</u> Nomor: B- 527 /Un.14/III.1/PP.00.9/02/2022					
Yang bertanda tangan Wakil D dan Keguruan UIN Antasari, d	ekan Bidang Akademik dan Kelembagaan Fakultas Tarbiyah engan ini menugaskan kepada :				
Nama	: Akhmad Zaini				
Nomor Induk Mahasiswa	: 180101030225				
Semester Alamat	: DELAPAN (VIII) : JI. Abdul Azis No.035, RT.002. Kel.Antasari. Kec. Amuntai Tengah. Kab. Hulu Sungai Utara. Provinsi Kalimantan Selatan.				
Tugas	<ul> <li>Melakukan Riset / Penelitian Ilmiah dalam rangka pengumpulan data untuk penyusunan Skripsi Sarjana dengan Judul :</li> </ul>				
	EACHERS IN MAINTANING ACTIVENESS AT ONLINE H CLASSES IN THE PANDEMIC ERA				
Tempat yang dituju	: MTsN 1 Banjarmasin				
Barang yang dibawa	: Seperangkat alat riset				
Lamanya Riset	: 2 (Dua) bulan				
Dari tanggal Sampai dengan tanggal	: 15 Februari 2022 : 16 April 2022				
	erikan kepada ybs, agar pihak-pihak yang berkepentingan				
Demikian Surat Riset ini dibe dapat memberikan bantuan se					
	Banjarmasin, 14 Februari 2022 Wakil Dekan Bidang Akademik dan Relembagaan Angelembagaan Provident Provident Angelembagaan Angele				
dapat memberikan bantuan se	Banjarmasin, 14 Februari 2022 Wakil Dekan Bidang Akademik dan Relembagaan Angelembagaan Provident Provident Angelembagaan Angele				
dapat memberikan bantuan se Mahasiswa yang bersangkutar Mahasiswa yang bersangkutar	Banjarmasin, 14 Februari 2022 Wakil Dekan Bidang Akademik dan Relembagaan Angelembagaan Provident Provident Angelembagaan Angele				



#### KEMENTERIAN AGAMA REPUBLIK INDONESIA UNIVERSITAS ISLAM NEGERI ANTASARI FAKULTAS TARBIYAH DAN KEGURUAN Jalan Jenderal Ahmad Yani KM. 4,5 Banjarmasin Telepon (0511) 3253939 Faksimile (0511) 3274492 Email: tik@uin-antasari.ac.id B-5727 JUn. 14/III. 1/PP.00.9/02/2022

14 Februari 2022

Sifat : Penting Lampiran : I (satu) berkas Hal : Riset dalam Rangka Penyusunan Skripsi

#### Yth. Kepala MTsN 1 Banjarmasin Kota Banjarmasin

Banjarmasin

Assalamu'alaikum Warahmatullah Wabarakatuh

Sehubungan rencana penelitian yang akan dilaksanakan oleh mahasiswa (i) dalam rangka penyusunan skripsi, maka dengan ini kami mohon izin serta bantuan Bapak/Ibu agar kiranya berkenan memberikan informasi/data yang diperlukan oleh :

Nama	: Akhmad Zaini
NIM	: 180101030225
Jurusan	: S1 Tadris Bahasa Inggris (TBI)
Fakultas	: Tarbiyah dan Keguruan
Alamat	: JI. Abdul Azis No.035, RT.002. Kel.Antasari. Kec. Amuntai Tengah.
	Kab. Hulu Sungai Utara. Provinsi Kalimantan Selatan.

Demikian surat ini kami sampaikan, atas perhatian dan perkenan Bapak/Ibu serta kerjasamanya yang baik kami ucapkan terima kasih.

Wassalamu'alaikum Warahmatullah Wabarakatuh



Tembusan : Dekan Fakultas Tarbiyah dan Keguruan UIN Antasari.

Subbag. Mikwa & Alumni FTK UIN Antasari

Jalan J	SITAS ISLAM NEGERI ANTASARI AS TARBIYAH DAN KEGURUAN enderal Ahmad Yani KM. 4,5 Banjamasin (0511) 325339 Faksimile (0511) 3274492
UIN Email: ftk@uir	n-antasari.ac.id Web: www.ftk.uin-antasari.ac.id
Nomor: E	<u>REKOMENDASI</u> 3-927/Un.14/III.1/PP.00.9/02/2022
Yang bertanda tangan Wakil Del	kan Bidang Akademik dan Kelembagaan Fakultas Tarbiyah
	njarmasin, dengan ini memberikan rekomendasi kepada:
Nama	: Akhmad Zaini
Nomor Induk Mahasiswa	180101030225
Jurusan	S1 Tadris Bahasa Inggris (TBI)
Semester	: DELAPAN (VIII)
Tahun Akademik	: 2021/2022
Alamat	: Jl. Abdul Azis No.035, RT.002. Kel.Antasari. Kec. Amuntai Tengah. Kab. Hulu Sungai Utara. Provinsi Kalimantan Selatan.
tanggal 15 Februari 2022 sampa	N THE PANDEMIC ERA pada MTsN 1 Banjarmasin sejak ai dengan 16 April 2022. ni diberikan untuk dipergunakan sebagaimana mestinya.
	Banjarmasin, i <sup>4</sup> Februari 2022 Wakil Dekan Bidang Akademik dan Kelembagaan, De Anmad Muradi, M.Ag
	Wakil Dekan Bidang Akademik dan Kelembagaan, Dis Armad Muradi, M.Ag
	Wakil Dekan Bidang Akademik dan Kelembagaan, Dis Armad Muradi, M.Ag
	Wakil Dekan Bidang Akademik dan Kelembagaan, Dis Armad Muradi, M.Ag
	Wakil Dekan Bidang Akademik dan Kelembagaan, Dis Anmad Muradi, M.Ag
	Wakil Dekan Bidang Akademik dan Kelembagaan, Dis Anmad Muradi, M.Ag
	Wakil Dekan Bidang Akademik dan Kelembagaan, Dr. Anmad Muradi, M.Ag

		antasari.ac.id
Nomor : B- Sifat : Pe	527/Un.14/III.1/PP.00.9/02/2022 Inting	) Y Februari 202
Lampiron 1/6	satu) berkas set dalam Rangka Penyusunan Skripsi	
Hal : Ris	set dalam Rangka i chy counter any	
Yth. Kepala	Kementerian Agama	
Kota Bai	njarmasin	
Banjarma	asin	
Assalamu'alaiku	ım Warahmatullah Wabarakatuh	
Sehubung	gan rencana penelitian yang akan dilaksana	ikan oleh mahasiswa (i) dala
rangka penyusu	ınan skripsi, maka dengan ini kami mohon	izin serta bantuan Bapak/I
agar kiranya ber	kenan memberikan informasi/data yang dipe	erlukan oleh :
Nama	: Akhmad Zaini	
NIM	: 180101030225	
Jurusan	: S1 Tadris Bahasa Inggris (TBI)	
Fakultas	: Tarbiyah dan Keguruan	
		ntasari, Kec, Amuntai Teng
Alamat	: Jl. Abdul Azis No.035, RT.002. Kel.A	•

Wassalamu'alaikum Warahmatullah Wabarakatuh



Tembusan :1. Dekan Fakultas Tarbiyah dan Keguruan UIN Antasari;2. Kepala MTsN 1 Banjarmasin



Hal

# KEMENTERIAN AGAMA REPUBLIK INDONESIA KANTOR KEMENTERIAN AGAMA KOTA BANJARMASIN Jalan Pulau Laut Nomor 24Kota Banjarmasin - 70114 Telepon (0511) 3353586; Faksimili (0511) 3353586;e-mail:bjmkalsel@kemenag.go.j

B-606 /Kk.17.01-1/PP.00.9/02/2022 Nomor Lampiran. Persetujuan Penelitian

15 Februari 2022

Yth.Wakil Dekan Bidang Akademik dan Kelembagaan Fakultas Tarbiyah dan Keguruan Universitas Islam Negeri (UIN) Antasari Banjarmasin di-

Banjarmasin

Berdasarkan Surat dari Wakil Dekan Bidang Akademik dan Kelembagaan Fakultas Tarbiyah dan Keguruan Banjarmasin Nomor : B-527/UN.14/III.1.t/PP.00.9/02/2022 tanggal 14 Februari 2021 Hal : Permohonan izin penelitian, maka bersama ini kami menerangkan :

Akhmad Zaini Nama 180101030225 NIM : TBI Jurusan

Judul Skripsi:

#### STRATEGIES OF EFL TEACHERS IN MAINTANING ACTIVENESS AT ONLINE ENGLISH CLASSES IN THE PANDEMIC ERA

Pada prinsipnya kami menyetujui yang bersangkutan melaksanakan penelitian tersebut di MTsN 1 Banjarmasin terhitung mulai tanggal 15 Februari s/d 16 April 2022 dengan ketentuan :

- 1. Tidak mengganggu proses kegiatan Belajar dan Mengajar;
- 2. Menyampaikan laporan Selesai penelitian tersebut ke Kantor Kementerian Agama Kota Banjarmasin.

Demikian, atas perhatiannya kami sampaikan terima kasih.



Tembusan: 1. MTsN 1 Banjarmasin; 2. Mahasiswa yang bersangkutan.



#### KEMENTERIAN AGAMA REPUBLIK INDONESIA KANTOR KEMENTERIAN AGAMA KOTA BANJARMASIN MADRASAH TSANAWIYAH NEGERI 1 KOTA BANJARMASIN Jalan Kelayan A Gang Setuju RT.12 Banjarmasin 70242 Telp. (0511) 3260979 Email : <u>mtsnkelayan@gmail.com</u>

#### SURAT PERSETUJUAN RISET No.033/MTs.17.01-1/PP.005/02/2022

Yang bertanda tangan dibawah ini :

Nama NIP Pangkat / Gol Jabatan : Drs. H. Ahmad Baihaki : 196606221994031003 : Pembina / IVa : Kepala MTsN 1 Kota Banjarmasin

Dengan ini memberikan ijin untuk melaksanakan Riset/Penelitian di MTsN 1 Kota Banjarmasin dari tanggal 15 Februari s/d 16 April 2022 , kepada :

: Akhmad Zaini

Nama Nomor Induk Mahasiswa

Jurusan Fakultas : 180101030225 : S-1 Tadris Bahasa Inggris (TBI) : TARBIYAH & KEGURUAN

Judul Penelitian : " STRATEGIES OF EFL TEACHERS IN MAINTANING ACTIVENESS AT ONLINE ENGLISH CLASESS IN THE PANDEMIC ERA"

Demikian Surat Persetujuan Riset ini di berikan untuk dilaksanakan dan dipergunakan dengan sebaik - baiknya.





#### KEMENTERIAN AGAMA REPUBLIK INDONESIA

KANTOR KEMENTERIAN AGAMA KOTA BANJARMASIN MADRASAH TSANAWIYAH NEGERI 1 KOTA BANJARMASIN Jalan Kelayan A Gang Setuju RT.12 Banjarmasin 70242 Telp. (0511) 3260979 Email : <u>mtsnkelayan@gmail.com</u>

#### SURAT SELESAI RISET No.055/MTs.17.01-1/04/2022

Yang bertanda tangan dibawah ini, Kepala Madrasah Tsanawiyah Negeri 1 Kota Banjarmasin Provinsi Kalimantan Selatan, menerangkan bahwa :

Nama	: Akhmad Zaini		
NIM	: 180101030225		
Fakultas	: Tarbiyah dan Keguruan		
Jurusan / Prog. Studi	: S1 Tadris Bahasa Inggris (TBI)		
Alamat	: JI. Abdul Aziz No. 035 Rt. 002 Kel.Antasari Kec. Amuntai Tengah Kab Hulu Sungai Utara Provinsi Kalimantan Selatan.		

Sesuai Surat Izin Penelitian/Riset dari Wakil Dekan Bidang Akademik dan Kelembagaan Fakultas Tarbiyah dan Keguruan UIN Antasari Banjarmasin Nomor B-527/Un.14/III.1/PP.00.9/02/2022 Terhitung dari tanggal 15 Februari s/d 16 April 2021, telah selesai melaksanakan Penelitian lapangan, dengan Judul :

### STRATEGIES OF EFL TEACHERS IN MAINTANING ACTIVENESS AT ONLINE ENGLISH CLASSES IN THE PANDEMIC ERA

Demikian surat keterangan ini diberikan untuk diketahui dan dipergunakan sebagaimana mestinya.



	$\langle \phi \rangle$
	UIN
	KEPUTUSAN DEKAN FAKULTAS TARBIYAH DAN KEGURUAN
	UIN ANTASARI BANJARMASIN
	NOMOR 178 TAHUN 2021 TENTANG
	PENETAPAN DOSEN PEMBIMBING SKRIPSI SEMESTER GANJIL TAHUN AKADEMIK 2021/2022
	DEKAN FAKULTAS TARBIYAH DAN KEGURUAN UIN ANTASARI,
Menimbang :	<ul> <li>a. bahwa untuk kelancaran mahasiswa Fakultas Tarbiyah dan Keguruan UIN Antasari Banjarmasin membuat skripsi, maka perlu menetapkan Dosen-Dosen Fakultas Tarbiyah dan Keguruan untuk menjadi pembimbing;</li> </ul>
	b. bahwa nama-nama sebagaimana tersebut dalam Surat Keputusan ini dipandang mampu dan cakap untuk ditetapkan sebagai Dosen Pembimbing Skripsi dimaksud.
Mengingat	<ol> <li>I. Undang-Undang RI No. 20 Tahun 2003 tentang Sistem Pendidikan Nasional;</li> <li>Peraturan Presiden RI Nomor 36 Tahun 2017 tanggal 3 April 2017 tentang Universitas Islam Negeri Antasari Banjarmasin;</li> </ol>
	<ol> <li>Peraturan Pemerintah No. 60 Tahun 1999 tentang Pendidikan Tinggi;</li> <li>Surat Keputusan Menteri Agama No. 30 Tahun 2017 tentang Organisasi dan Tata Kerja UIN Antasari;</li> </ol>
	<ol> <li>Surat Keputusan Menteri Agama No. 36 Tahun 2017 tentang Statuta UIN Antasari Banjarmasin;</li> <li>Keputusan Rektor IAIN No. 217A Tahun 2012 tentang Perubahan atas Keputusan Rektor No. 72 Tahun 2007 tentang Pedoman Penulisan Skripsi Program Strata Satu (S-1) IAIN Antasari Banjarmasin.</li> </ol>
Memperhatikan	: Usul Ketua Jurusan TBI Tanggal 5 Oktober 2021
	MEMUTUSKAN:
Menetapkan :	KEPUTUSAN DEKAN FAKULTAS TARBIYAH DAN KEGURUAN UIN ANTASARI TENTANG PENETAPAN DOSEN PEMBIMBING SKRIPSI MAHASISWA SEMESTER GANJIL TAHUN AKADEMIK 2021/2022
Pertama	: Menunjuk dan menugaskan kepada:
	1. Nama : Dra. Andi Irlina, M.Hum
	NIP/NUP : 196901122003122004
	Pangkat/Golongan : Penata/III/c Jabatan Akademik : Lektor
	Sebagai Pembimbing Bidang Konten dan Metodologi
	2. Nama : Hidayah Nor, S.Pd, M.Pd
	NIP/NUP : 201701017
	Pangkat/Golongan : Penata/III/c
	Jabatan Akademik : Lektor Sebagai Pembimbing Bidang Bahasa dan Teknik Penulisan
	Untuk membimbing mahasiswa penyusun skripsi:
	Nama : Akhmad Zaini
	NIM : 180101030225
	Jurusan/Prodi : TBI Judul Skripsi : Strategies Of Efl Teachers In Maintaining Activeness At Online English Classes In The Pandemic Era
Kedua	: Biaya akibat dikeluarkannya keputusan ini dibebankan kepada DIPA UIN Antasari Banjarmasin.
Ketiga	: Keputusan ini berlaku sejak tanggal ditetapkan, dengan ketentuan bahwa apabila terdapat kekeliruan dalam penetapan ini, maka akan diadakan perbaikan dan perubahan sebagaimana mestinya.
	Ditetapkan di Baparmasin

Ditetapkan di Banarmasin padatanggal 08 Oktober 2021 DEK MY A/ Prof. Dr. H. Juairiah, M.Pd. NIP. 19600/061986032004

- Tembusan:1. Rektor UIN Antasari Banjarmasin;2. Ketua Jurusan;3. Dosen Pembimbing;4. Arsip.

(č) U	TERIAN AGAMA REPUBLIK INDONESIA INIVERSITAS ISLAM NEGERI ANTASARI AKULTAS TARBIYAH DAN KEGURUAN BIRO SKRIPSI Jalan Jenderal Ahmad Yani KM. 4,5 Banjarmasin Telepon (0511) 3253939 Faksimile (0511) 3274492	
	ail: ftk.antasari@gmail.com Web: www.ftk.iain-antasari.ac.id	
SURAT KETERANGAN Nomor: 1451/Un.14/III.1.t/pp.00.9/11/2021		
Yang bertanda tangan di bawah ini, menerangkan bahwa:		
Nama	: Akhmad Zaini	
NIM	: 180101030225	
Jurusan/Prodi	: ТВІ	
Alamat	: . Abdul Azis No.035, RT.002. Kelurahan	
	Antasari. Kecamatan Amuntai Tengah	
	Kabupaten Hulu Sungai Utara. Provins	
	Kalimantan Selatan. Kode pos: 71411	
adalah benar telah m	elaksanakan Seminar Desain Operasional Skrips	
yang berjudul:		
	FL TEACHERS IN MAINTAINING ACTIVENESS IGLISH CLASSES IN THE PANDEMIC ERA	
Pada Hari/Tan	ggal : Jumat, 29 Oktober 2021	
Tempat	: Google Meet	
Demikian sur	at keterangan ini dibuat, untuk dipergunaka	
sebagaimana mestinya	1	
	Banjarmasin, 09 November 2021	
	Ketua,	
	Men	
	Mahmúdah, M.Pd.I NIP. 198708212015032004	
	111.100700212010032004	






#### KEMENTERIAN AGAMA REPUBLIK INDONESIA UNIVERSITAS ISLAM NEGERI ANTASARI FAKULTAS TARBIYAH DAN KEGURUAN BIRO SKRIPSI Jalan Jenderal Ahmad Yani KM. 4,5 Banjarmasin Telepon (0511) 3253939 Faksimile (0511) 3274492 Email: ftk.antasari@gmail.com Web: www.ftk.iain-antasari.ac.id

#### CATATAN SEMINAR PROPOSAL SKRIPSI

1.	Nama Mahasiswa	: Akhmad Zaini
2.	NIM	: 180101030225
3.	Program Studi	: Pendidikan Bahasa Inggris
4.	Judul Proposal Skripsi	: STRATEGIES OF EFL TEACHERS IN MAINTAINING ACTIVENESS AT ONLINE ENGLISH CLASSES IN THE PANDEMIC ERA
5.	Dosen Pembimbing	: Dra. Andi Irlina, M. Hum : Hidayah Nor, S. Pd, M. Pd
6.	Catatan Hasil Seminar	:

NO	Catatan/saran Penanggap	NO	Catatan/saran Dosen
1.	Fix your typo	1.	Make your key terms more specific
2.	Fix your citation	2.	Involve principles of distance learning
3.	I will give my opinion about proposal, I think	3.	Write the reason for choosing the research place
	the writing is correct, it's just a matter of	4.	Need to involve students in the research data
	changing the part where there is a typo or	5.	Improve your technic of collecting data
	writing error. and for the presentation it was	6.	Consistent to choose the word
	quite good because his demeanor was very	7.	Use English journal for references
	relaxed and every word was meaningful.	8.	Fix your introduction
		9.	Put the translation of Suraj in appendix
4.	Why did u choose this topic about strategy?	10.	Quotation: last name, year
		11.	Chapter 2: technical review not technical
	Why did I choose this topic, because in		framework
	my opinion the topic of strategy is very good	12.	Rearrange chapter 2
	to be raised during a pandemic like this, from	13.	Add the same and the differences between your
	this research we can find out the teacher's		research and the previous research
	strategy on how to maintain the activeness	14.	You can't use your own thinking/opinion
	of the students in the classroom and can be	15.	Follow the thesis guide instructions
	imitated or used by teachers when doing	16.	Make your technic of data collection more specific
	online learning in order to get the results	17.	Write all the references include the quotation and
	desired by the teachers.		the citation
5	Why do you do research at mts Negeri 1		
	Banjarmasin why not at your hometown		
	school, is there any special reason?		
	Why didn't I do research at my hometown		
	school and why did I choose MTs Negeri 1		
	Banjarmasin city, because when I did the		
	field experience or, micro teaching 2		
	practice a few months ago I directly saw		
	when online learning in their class the		
	teacher taught and the students there, I saw		
	that he was very punctual and responded to		
	his teacher, almost all students in their		
	Google Classroom or WhatsApp group to fill		
	in the absent list link and listen and respond		
	to the teacher's explanation, so that's why I		



Banjarmasin, 29 Oktober 2021 Moderator,

Russilawati

Catatan : Lembaran seminar ini, diisi oleh moderator.



### CONSULTATION NOTES

#### ADVISORS OF CONTENTS AND RESEARCH METHODS

#### NAME: DRA. ANDI IRLINA, M. Hum

Date	Notes	Signature
7 February 2022	<ul> <li>Bab 2 di perbaiki lagi dibagian persamaan dan perbedaan previous study.</li> <li>Tambahkan Media for online learning</li> <li>Chapter III pakai participant saja</li> <li>Bagian Teknik pengumpulan data di perbaiki lagi</li> <li>Untuk data analysis teori siapa yang digunakan untuk menjawab research question</li> <li>Instrumen observasinya sudah bagus</li> <li>Instrumen wawancara diperbaiki</li> </ul>	Albut
8 February 2022	<ul> <li>Kedua instrumennya sudah bagus sudah bisa melakukan penelitianya (good luck)</li> </ul>	Aluut
30 May 2022	<ul><li>Bab I sudah bagus</li><li>Jawaban guru di</li></ul>	

	<ul> <li>Bahasa Inggriskan</li> <li>Bab II bagian previous study di tulis strategi yang dipakai oleh setiap penelitian itu hasilnya</li> <li>Perbedaan di previous study di perjelas</li> <li>Bab III bagian observasi tulis penejalasan bagaimana melakukan observasi data yang dikumpul</li> <li>Documentation hapus</li> <li>Bab IV finding tidak usah pakai point 123 langsung saja dan bisa ditambahkan table</li> <li>Setelah table ditambahkan kalimat the above of table dibawah tablenya</li> <li>Bawa besok approval dan diperbaiki skripsinya lagi</li> </ul>	altin
31 May 2022	<ul> <li>Untuk Bab IV sub judul table tulis sepanjangan sesuai research question</li> <li>Tidak usah pakai sub judul T1, T2, T3, langsung saja gabung saja kalimatnya dengan table diatas.</li> <li>Bagian Discussion hapus based on interview and observe. Langsung saja ke pointnya dikalimat itu.</li> <li>Tanda tangan approval</li> </ul>	Alint

	<ul> <li>Perbaiki dulu dan bawa abstract nanti</li> </ul>	
8 June 2022	<ul> <li>Bagian abstract hapus beberapa kalimat yang tidak penting</li> <li>Bab I sudah bagus</li> <li>Bab II sudah bagus</li> <li>Bab III betulkan penulisan (konsul dengan bu Dayah)</li> <li>Bab IV sudah bagus</li> <li>Bab V bagus</li> <li>Silahkan daftar siding</li> </ul>	alint



### CONSULTATION NOTES

#### ADVISORS OF LANGUAGE AND WRITING TECHNIQUES

#### NAME: HIDAYAH NOR, S. Pd, M. Pd

Date	Notes	Signature
8 February 2022	<ul> <li>Dipersilahkan mengurus surat riset ke Mikwa FTK kalau Ibu Andi sudah acc instrument penelitiannya</li> </ul>	His
31 May 2022	<ul> <li>penelitiannya</li> <li>Cover sesuaikan dengan panduan skripsi TBI</li> <li>Penulisan citation dan referensi pakai APA 7 dan sertakan link DOI</li> <li>Penulisan table sesuai APA 7 juga (tablenya terbuka)</li> <li>Spasi alinia 1</li> <li>Spasi table 1</li> <li>Spasi menulis skripsi 2</li> <li>Sub judul kalau paling bawah pindah ke halaman berikutnya</li> <li>Di setiap bawah Bab</li> </ul>	Hit
	tambahkan kalimat pengantar. – Halaman isi skripsi kurang minimal 50 halaman, tambahkan	

	di bagian Bab II teori- teori. – Ibu tanda tangan	
	approval	
8 June 2022	<ul> <li>Penulisan abstract diperbaiki 250 kata max (jangan kepanjangan)</li> <li>Tambahkan sub judul yang kurang kalimatnya</li> <li>Introduction sentence ditambahkan Bab V</li> <li>Penulisan referensi sudah bagus</li> <li>Kirim file skripsi ke ibu untuk mencek plagiasinya</li> </ul>	Hit
11 June 2022	<ul> <li>Sudah ibu cek plagiasinya 50% kamu perbaiki dulu minimal 25%</li> <li>Terutama yang tulisannya yang berwarna-warni dalam 1 paragraf harus di paraphrase</li> </ul>	Hit
14 June 2022	<ul> <li>Sudah bisa daftar sidang</li> </ul>	His

Appendix C: Observation Guideline

#### **TEACHING OBSERVATION GUIDELINES**

Name of Teacher:

Day/Date :

:

Time

Instructions : The following are the teaching criteria in the process of observing teacher teaching in the classroom. The researcher selects each item of the statement below by placing a checklist ( $\sqrt{}$ ) in the column that corresponds to the assessment.

No	Data Classification	Yes	No	Description
1.	The teacher designs and prepares lesson plans			
2.	The teacher designs and arranges learning objectives			
3.	Teachers prepare learning resources			
4.	The teacher prepares teaching tools and materials			
5.	Teachers prepare and develop learning strategies which will be used			
6.	The material is explained in an understandable way			
7.	The use of media is adjusted to the material presented			
8.	Students get the same opportunity to involved in the learning process			
9.	Classes are conditioned in active student learning			
10.	The strategies used vary, among others;			
	Discussion			
	Problem Solving			

	• Debate		
	Role Play	-	
	Peer Teaching		
	• Jigsaw	-	
	Case Study		
	Information Research		
11.	The media platforms used by teachers when do learning online classes;		
	• WhatsApp		
	Google Meet		
	Google Classroom		
12.	The use of strategies in accordance with the material be delivered		
13.	The use of the strategy is supported by facilities existing learning		
14.	The use of strategies according to students' conditions		
15.	The teachers sometime use English and Bahasa when		
10.	learning		
16.	The teacher assesses student activity in the process everyday English learning		
17.	Students have the desire, courage in conveying the needs and obstacles faced in the learning process activities		
18.	Students have the courage and opportunity to participate in learning process activities		
19.	Students display various efforts or learning activities in carrying out and completing activities learning to achieve success		
20.	Teachers try to encourage and motivate learning		
	and active student participation		

### Teacher 1 (T1)

Meeting 1

#### TEACHING OBSERVATION GUIDELINES

Name of Teac	her: Prianti Sitohang, S.Pd.1
Day/Date	: Monday, February 21st, 2022
Time	: 09.15-10.15 AM
Instructions	: The following are the teaching criteria in the process of observing teacher teaching in the classroom. The researcher selects each item of the statement below by placing a checklist $(\sqrt{)}$ in
	the column that corresponds to the assessment.

No	Data Classification	Yes	No	Description
1.	The teacher designs and prepares lesson plans	V		Done
2.	The teacher designs and arranges learning objectives	V		Done
3.	Teachers prepare learning resources	V		Done
4.	The teacher prepares teaching tools and materials	V		Pone
5.	Teachers prepare and develop learning strategies which will be used	V		Done
6.	The material is explained in an understandable way	V		Done
7.	The use of media is adjusted to the material presented	V		Done
8.	Students get the same opportunity to involved in the learning process	V		Done
9.	Classes are conditioned in active student learning	V		Done
10	The strategies used vary, among others;			Police
10.	• Discussion	V		2 Strategy
	<ul> <li>Problem Solving</li> </ul>	V		* Minucol
	• Debate			28
	Role Play	-		
	Peer Teaching	1		
	• Jigsaw			
	Case Study			

	Information Research		
11	online classes;		
	WhatsApp	V	3 Media
	Google Meet	V	
12.	Google Classroom	V	
	be delivered	$\checkmark$	Done
13.	The use of the strategy is supported by facilities existing learning	$\checkmark$	Done
14.	The use of strategies according to students' conditions	V	Done
15.	The teachers sometime use English and Bahasa when learning	$\checkmark$	Done
16.	The teacher assesses student activity in the process everyday English learning	V	Done
17.	Students have the desire, courage in conveying the needs and obstacles faced in the learning process activities	V	Done
18.	Students have the courage and opportunity to participate in learning process activities	V	Done
19.	Students display various efforts or learning activities in carrying out and completing activities learning to achieve success	$\checkmark$	Done
20.	Teachers try to encourage and motivate learning and active student participation	V	Done

Tention 1						
leeting 1						
		TEACUD	G OBSERVATION GUIDELINES			
		TEACHI	G OBSERVATION GUIDELINES			
		Name of Teach	er: Prianti Sitohang, S.Pd.1			
		Day/Date	: Monday, February 28th, 2022			
		Time	: 09.15 - 10.15 AMI			
		Instructions	: The following are the teaching cri	teria ii	n the	
			process of observing teacher teach			
			classroom. The researcher selects eac	0.00		
			the statement below by placing a che			
			the column that corresponds	to	the	
			assessment.			
	No		Data Classification	Yes	No	Description
	1.		signs and prepares lesson plans	V		Pone
	2.		signs and arranges learning objectives	V		Pone
	3.		are learning resources	N		Done
			anonas tassining to she also and much. 1.1	14		
	4.	Teachers prep	epares teaching tools and materials	V		Done
	4. 5.	Teachers prepa which will be u	are and develop learning strategies	V		Done
		Teachers prepa which will be u	are and develop learning strategies	V		Dore
	5.	Teachers prepa which will be u The material is	are and develop learning strategies used	V V		Dore Dore
	5. 6.	Teachers prepa which will be u The material is The use of mee	are and develop learning strategies used explained in an understandable way lia is adjusted to the material presented	V		Dore
	5. 6. 7.	Teachers prepa which will be u The material is The use of med Students get th	are and develop learning strategies used explained in an understandable way	V V V		Dore Dore Dore
	5. 6. 7.	Teachers prepa which will be u The material is The use of mee Students get th involved in the	re and develop learning strategies used explained in an understandable way lia is adjusted to the material presented e same opportunity to	V V		Done Done Done Done
	5. 6. 7. 8. 9.	Teachers prepa which will be u The material is The use of meo Students get th involved in the Classes are con	re and develop learning strategies used explained in an understandable way lia is adjusted to the material presented e same opportunity to learning process	V V V		Dore Dore Dore
	5. 6. 7. 8.	Teachers prepa which will be t The material is The use of mec Students get th involved in the Classes are con The strategies t	re and develop learning strategies used explained in an understandable way lia is adjusted to the material presented e same opportunity to learning process ditioned in active student learning	V V V		Done Done Done Done
	5. 6. 7. 8. 9.	Teachers prepa which will be t The material is The use of mec Students get th involved in the Classes are con The strategies t • Discussion	are and develop learning strategies ised explained in an understandable way lia is adjusted to the material presented e same opportunity to learning process ditioned in active student learning used vary, among others;	V V V		Done Done Done Done
	5. 6. 7. 8. 9.	Teachers prepa which will be t The material is The use of med Students get th involved in the Classes are con The strategies t • Discussion • Problem So	are and develop learning strategies ised explained in an understandable way lia is adjusted to the material presented e same opportunity to learning process ditioned in active student learning used vary, among others;	V V V		Done Done Done Done
	5. 6. 7. 8. 9.	Teachers propa which will be to The material is The use of med. Students get thi involved in the Classes are con The strategies to • Discussion • Problem Sc • Debate	are and develop learning strategies ised explained in an understandable way lia is adjusted to the material presented e same opportunity to learning process ditioned in active student learning used vary, among others;	V V V		Dore Dore Dore Dore
	5. 6. 7. 8. 9.	Teachers propy which will be t The material is The use of mec Students get th involved in the Classes are cor The strategies u • Discussion • Problem St • Debate • Role Play	re and develop learning strategies used explained in an understandable way tia is adjusted to the material presented e same opportunity to learning process ditioned in active student learning used vary, among others; Jiving	V V V		Dore Dore Dore Dore
	5. 6. 7. 8. 9.	Teachers propa which will be to The material is The use of med. Students get thi involved in the Classes are con The strategies to • Discussion • Problem Sc • Debate	re and develop learning strategies used explained in an understandable way tia is adjusted to the material presented e same opportunity to learning process ditioned in active student learning used vary, among others; Jiving	V V V		Dore Dore Dore Dore

	<ul> <li>Information Research</li> </ul>		
11.	The media platforms used by teachers when do learning online classes;		
	WhatsApp	V	2
	Google Meet	V	3 media
	<ul> <li>Google Classroom</li> </ul>	V	
12.	The use of strategies in accordance with the material be delivered		Pore
13.	The use of the strategy is supported by facilities existing learning	V	Done
14.	The use of strategies according to students' conditions	V	Done
15.	The teachers sometime use English and Bahasa when learning	$\checkmark$	Done
16.	The teacher assesses student activity in the process everyday English learning	$\checkmark$	Done
17.	Students have the desire, courage in conveying the needs and obstacles faced in the learning process activities	V	Done
18.	Students have the courage and opportunity to participate in learning process activities	$\checkmark$	Done
19.	Students display various efforts or learning activities in carrying out and completing activities learning to achieve success	$\checkmark$	Dore
20.	Teachers try to encourage and motivate learning and active student participation	$\checkmark$	Pone

91

	TEACHING OBSERVATION GUIDELINES			
	Name of Teacher: Andika Pharma Putra, S.Pd			
	Day/Date : Monday, February 21 st, 2022			
	Time : 11 . 25 ~ 12 . 15 AM			
	Instructions : The following are the teaching cri	teria i	n the	
	process of observing teacher teach	hing i	n the	
	classroom. The researcher selects eac	h item	of	
	the statement below by placing a che	cklist	(v) in	
			1925	
	and the and the borresponds	10	ule	
	assessment.			
No	Data Classification	Yes	No	Description
1.	The teacher designs and prepares lesson plans	V		Done
2.	The teacher designs and arranges learning objectives	V		Dore
		V		Done
		V		Done
э.		V		Done
6.	The material is explained in an understandable way	V		Done
7.	The use of media is adjusted to the material presented	22		Done
8.	Students get the same opportunity to	1		
1000	involved in the learning process	V		Done
9.	Classes are conditioned in active student learning	V		Done
	The strategies used vary, among others;			
10.	Discussion	$\bigvee$		1 Strategy
	Problem Solving			
		1		
	Role Play	1		
		7		
	Peer Teaching     Jigsaw	_		
	1.         2.         3.         4.         5.         6.         7.         8.	Name of Teacher : Andi Ka Dhatma Rutra S.P.d         Day/Date       : Mordoy , February 21.5t , 2022         Time       : II.25 - I2.15 AM         Instructions       : The following are the teaching origo process of observing teacher teacher selects eacher the statement below by placing a chemistry the statement below by placing a chemistry and the column that corresponds assessment.         No       Data Classification         1.       The teacher designs and prepares lesson plans         2.       The teacher designs and prepares lesson plans         3.       Teachers prepare learning resources         4.       The teacher designs and arranges learning objectives         3.       Teachers prepare and develop learning strategies which will be used         6.       The material is explained in an understandable way         7.       The use of media is adjusted to the material presented         8.       Students get the same opportunity to involved in the learning process         9.       Classes are conditioned in active student learning         10.       The strategies used vary, among others;	Name of Teacher: Anài ka Phatena Putra , S.Pd         Day/Date       : Mordoy , February 21.5t , 2022.         Time       : [1.25-[2.15 AM         Instructions       : The following are the teaching criteria i process of observing teacher teaching in classroom. The researcher selects each item the statement below by placing a checklist of the column that corresponds to assessment.         No       Data Classification       Yes         1.       The teacher designs and prepares lesson plans       V         2.       The teacher prepares teaching tools and materials       V         3.       Teachers prepare learning resources       V         4.       The teacher prepares teaching tools and materials       V         5.       Teachers prepare and develop learning strategies       V         6.       The material is explained in an understandable way       V         7.       The use of media is adjusted to the material presented       V         8.       Students get the same opportunity to involved in the learning process       V         9.       Classes are conditioned in active student learning       V         10.       Problem Solving       V	Name of Teacher : Andi ka Dhatma Potra , S. Pd         Day/Date       : Mondoy , February 21.51 , 2022         Time       : II.25 ~ (2.15 AM         Instructions       : The following are the teaching criteria in the process of observing teacher teaching in the classroom. The researcher selects each item of the statement below by placing a checklist ( $\sqrt{1}$ ) in the column that corresponds to the assessment.         No       Data Classification       Yes         No       Data Classification       Yes         1.       The teacher designs and prepares lesson plans       V         3.       Teachers prepare learning resources       V         4.       The teacher designs and arranges learning objectives       V         5.       Teachers prepare and develop learning strategies       V         which will be used       V       V         6.       The material is explained in an understandable way       V         7.       The use of media is adjusted to the material presented       V         8.       Students get the same opportunity to involved in the learning process       V         9.       Classes are conditioned in active student learning       V         10.       Discussion       V       V

	Information Research		
11.	online classes;		
	WhatsApp	V	3 Media
	<ul> <li>Google Meet</li> </ul>	$\bigvee$	5.
	Google Classroom	$\checkmark$	
12.	The use of strategies in accordance with the material be delivered	$\checkmark$	Done
13.	The use of the strategy is supported by facilities existing learning	$\checkmark$	Done
14.	The use of strategies according to students' conditions	V	Dong.
15.	The teachers sometime use English and Bahasa when learning	V	Pone
16.	The teacher assesses student activity in the process everyday English learning	V	Pone
17.	Students have the desire, courage in conveying the needs and obstacles faced in the learning process activities	V	Done
18.	Students have the courage and opportunity to participate in learning process activities	$\checkmark$	Done
19.	Students display various efforts or learning activities in carrying out and completing activities learning to achieve success	$\checkmark$	Done
20.	Teachers try to encourage and motivate learning and active student participation	V	Done

200 3					
ring 2					
	TEACHI	NG OBSERVATION GUIDELINES			
		THE OBSERVATION GUIDELINES			
	Name of Teac	her: Andika Dharma Putra, S.P.	9		
	Day/Date	: Monday, February 28th, 2022			
	Time				
		: 11.25-12.15 AM			
	Instructions	: The following are the teaching cri	iteria i	n the	
		process of observing teacher teac			
		classroom. The researcher selects each			
		the statement below by placing a che			
		(			
		und corresponds	to	the	
		assessment.			
			_		
No		Data Classification	Yes	No	Description
1.	The teacher d	esigns and prepares lesson plans	V		Done
3.	The teacher d	esigns and arranges learning objectives are learning resources	V,		Qure
4.		epares teaching tools and materials	V	500	Pone
5.	Teachers prep	are and develop learning strategies	V	- 19	Done
	which will be	used	1		Done
6.		s explained in an understandable way	V		Dane
	The material i.		-		Done
6.	The material i. The use of me	s explained in an understandable way	$\checkmark$		Done
6. 7. 8.	The material i. The use of me Students get th involved in the	s explained in an understandable way dia is adjusted to the material presented the same opportunity to the learning process	-		Done
<u>6.</u> 7.	The material i. The use of me Students get th involved in the Classes are con	s explained in an understandable way dia is adjusted to the material presented le same opportunity to learning process nditioned in active student learning	$\checkmark$		
6. 7. 8. 9.	The material i. The use of me Students get th involved in the Classes are con	s explained in an understandable way dia is adjusted to the material presented the same opportunity to the learning process	V		Done Done
6. 7. 8.	The material i. The use of me Students get th involved in the Classes are con	s explained in an understandable way dia is adjusted to the material presented as ame opportunity to clearning process aditioned in active student learning used vary, among others;	V		Done Done
6. 7. 8. 9.	The material i. The use of me Students get th involved in the Classes are con The strategies	s explained in an understandable way dia is adjusted to the material presented as ame opportunity to clearning process aditioned in active student learning used vary, among others;	V		Done Done
6. 7. 8. 9.	The material i. The use of me Students get th involved in thd Classes are con The strategies • Discussion	s explained in an understandable way dia is adjusted to the material presented as ame opportunity to clearning process aditioned in active student learning used vary, among others;	V		Done Done
6. 7. 8. 9.	The material i The use of me Students get th involved in the Classes are cou The strategies • Discussion • Problem S • Debate	s explained in an understandable way dia is adjusted to the material presented as ame opportunity to clearning process aditioned in active student learning used vary, among others;	V		Done Done
6. 7. 8. 9.	The material i The use of me Students get th involved in the Classes are con The strategies • Discussion • Problem S • Debate • Role Play	s explained in an understandable way dia is adjusted to the material presented the same opportunity to learning process aditioned in active student learning used vary, among others;	V V		Vore Dore Pore
6. 7. 8. 9.	The material i The use of me Students get th involved in the Classes are con The strategies Discussion Problem S Debate Role Play	s explained in an understandable way dia is adjusted to the material presented the same opportunity to learning process aditioned in active student learning used vary, among others;	V		Done Done

	Information Research		
11.	The media platforms used by teachers when do learning online classes; • WhatsApp • Google Meet	$\checkmark$	3 Media
	Google Classroom	$\mathbf{V}$	
12.	The use of strategies in accordance with the material be delivered	V	iDone
13.	The use of the strategy is supported by facilities existing learning	V	Dore
14.	The use of strategies according to students' conditions	V	Done
15.	The teachers sometime use English and Bahasa when learning		Dore
16.	The teacher assesses student activity in the process everyday English learning	V	Done
17.	Students have the desire, courage in conveying the needs and obstacles faced in the learning process activities	$\checkmark$	Done
18.	Students have the courage and opportunity to participate in learning process activities	$\checkmark$	Done
19.	Students display various efforts or learning activities in carrying out and completing activities learning to achieve success	$\checkmark$	Dore
20.	Teachers try to encourage and motivate learning and active student participation		Done

eacher	3	(	[3]
	~		

Meeting 1

#### TEACHING OBSERVATION GUIDELINES

Name of Teacher: Rizkiah Hasma, S.Pd

Day/Date : Tuesday, February 22nd, 2022

Time

: 08.50 - 09.40 AM : The following are the teaching criteria in the Instructions process of observing teacher teaching in the classroom. The researcher selects each item of the statement below by placing a checklist ( $\vec{v}$ ) in the column that corresponds to the assessment.

No	Data Classification	Yes	No	Description
1.	The teacher designs and prepares lesson plans	V		Done
2.	The teacher designs and arranges learning objectives	V		Done
3.	Teachers prepare learning resources			Done
4.	The teacher prepares teaching tools and materials	V		Done
5.	Teachers prepare and develop learning strategies which will be used	V		Dore
6.	The material is explained in an understandable way	$\checkmark$		Done
7.	The use of media is adjusted to the material presented	$\bigvee$		Done
8.	Students get the same opportunity to involved in the learning process			Done
9.	Classes are conditioned in active student learning	V		Done
100	The strategies used vary, among others;			
10.	Discussion			
	<ul> <li>Problem Solving</li> </ul>			1
	Debate			1 stratesy
	Role Play		1	
	Peer Teaching			
	• Jigsaw	1		
	Case Study			

	Information Research		
11.	The media platforms used by teachers when do learning online classes;		
	WhatsApp	V	2 Maka
	Google Meet	V I	3 Mildia
	Google Classroom	V	
12.	The use of strategies in accordance with the material be delivered	V	Pone
13.	The use of the strategy is supported by facilities existing learning	V	Rone
14.	The use of strategies according to students' conditions	V	Done
15.	The teachers sometime use English and Bahasa when learning	V	bre
16.	The teacher assesses student activity in the process everyday English learning	V	Done
17.	Students have the desire, courage in conveying the needs and obstacles faced in the learning process activities	V	Done
18.	Students have the courage and opportunity to participate in learning process activities	V	Done
19.	Students display various efforts or learning activities in carrying out and completing activities learning to achieve success	$\checkmark$	Done
20.	Teachers try to encourage and motivate learning and active student participation	$\bigvee$	Dore

eacher 3(T3)					
eacher 3 (T3) Aketing 2					
2					
		TEACHING OBSERVATION GUIDELINES			
		Name of Teacher: Rizkiah Hasma, 5.Pd			
		Day/Date : Tuesday, Morch 1st 2022			
		Time : 08.50 - 09.40 AM			
		Instructions : The following are the teaching crit	teria in	n the	
		process of observing teacher teach	ning ir	the	
		classroom. The researcher selects eac	h item	of	
		the statement below by placing a che			
				the	
		and the terropende	to	ine	
		assessment.			
	No	Data Classification	Yes	No	Description
	1.	Data Classification The teacher designs and prepares lesson plans	V	No	Description
	1. 2.	Data Classification The teacher designs and prepares lesson plans The teacher designs and arranges learning objectives	V	No	Pone Pone
	1. 2. 3.	Data Classification The teacher designs and prepares lesson plans The teacher designs and arranges learning objectives Teachers prepare learning resources	V V	No	Done None Done
	1. 2. 3. 4.	Data Classification The teacher designs and prepares lesson plans The teacher designs and arranges learning objectives Teachers prepare learning resources The teacher prepares teaching tools and materials	V	No	Pone Pone
	1. 2. 3.	Data Classification The teacher designs and prepares lesson plans The teacher designs and arranges learning objectives Teachers prepare learning resources	V V	No	Done None Done
	1. 2. 3. 4. 5. 6.	Data Classification The teacher designs and prepares lesson plans The teacher designs and arranges learning objectives Teachers prepare learning resources The teacher prepares teaching tools and materials Teachers prepare and develop learning strategies		No	Done Done Done Done
	1. 2. 3. 4. 5.	Data Classification           The teacher designs and prepares lesson plans           The teacher designs and arranges learning objectives           Teachers prepare learning resources           The teacher prepares teaching tools and materials           Teachers prepare and develop learning strategies           which will be used		No	Pone Pone Pone Pone Pone Pone
	1. 2. 3. 4. 5. 6.	Data Classification The teacher designs and prepares lesson plans The teacher designs and arranges learning objectives Teachers prepare learning resources The teacher prepares teaching tools and materials Teachers prepare and develop learning strategies which will be used The material is explained in an understandable way The use of media is adjusted to the material presented Students get the same opportunity to		No	Pore Pore Pore Pore Pore Dore Dore
	1.         2.         3.         4.         5.         6.         7.         8.	Data Classification           The teacher designs and prepares lesson plans           The teacher designs and arranges learning objectives           Teachers prepare learning resources           The teacher prepares teaching tools and materials           Teachers prepare and develop learning strategies           which will be used           The use of media is adjusted to the material presented           Students get the same opportunity to involved in the learning process		No	Pone Obre Done Pone Pone Done Done Done
	1.           2.           3.           4.           5.           6.           7.	Data Classification           The teacher designs and prepares lesson plans           The teacher designs and arranges learning objectives           Teachers prepare learning resources           The teacher prepares teaching tools and materials           Teachers prepare and develop learning strategies           which will be used           The material is explained in an understandable way           The use of media is adjusted to the material presented           Students get the same opportunity to           involved in the learning process           Classes are conditioned in active student learning		No	Pore Pore Pore Pore Pore Dore Dore
	1.         2.         3.         4.         5.         6.         7.         8.         9.	Data Classification           The teacher designs and prepares lesson plans           The teacher designs and arranges learning objectives           Teachers prepare learning resources           The teacher prepares teaching tools and materials           Teachers prepare and develop learning strategies           which will be used           The use of media is adjusted to the material presented           Students get the same opportunity to involved in the learning process		No	Pone Obre Done Pone Pone Done Done Done
	1.         2.         3.         4.         5.         6.         7.         8.	Data Classification           The teacher designs and prepares lesson plans           The teacher designs and arranges learning objectives           Teachers prepare learning resources           The teacher prepares teaching tools and materials           Teachers prepare and develop learning strategies           which will be used           The material is explained in an understandable way           The use of media is adjusted to the material presented           Students get the same opportunity to           involved in the learning process           Classes are conditioned in active student learning		No	Pone Pone Pone Pone Pone Done Done Done Done
	1.         2.         3.         4.         5.         6.         7.         8.         9.	Data Classification           The teacher designs and prepares lesson plans           The teacher designs and arranges learning objectives           Teachers prepare learning resources           The teacher prepares teaching tools and materials           Teachers prepare and develop learning strategies           which will be used           The material is explained in an understandable way           The use of media is adjusted to the material presented           Students get the same opportunity to involved in the learning process           Classes are conditioned in active student learning           The strategies used vary, among others;		No	Pone Obre Done Pone Pone Done Done Done
	1.         2.         3.         4.         5.         6.         7.         8.         9.	Data Classification           The teacher designs and prepares lesson plans           The teacher designs and arranges learning objectives           Teachers prepare learning resources           The teacher prepares teaching tools and materials           Teachers prepare and develop learning strategies           which will be used           The material is explained in an understandable way           The use of media is adjusted to the material presented           Students get the same opportunity to involved in the learning process           Classes are conditioned in active student learning           The strategies used vary, among others;           • Discussion		No	Pone Pone Pone Pone Pone Done Done Done Done
	1.         2.         3.         4.         5.         6.         7.         8.         9.	Data Classification           The teacher designs and prepares lesson plans           The teacher designs and arranges learning objectives           Teachers prepare learning resources           The teacher prepares teaching tools and materials           Teachers prepare and develop learning strategies           which will be used           The material is explained in an understandable way           The use of media is adjusted to the material presented           Students get the same opportunity to involved in the learning process           Classes are conditioned in active student learning           The strategies used vary, among others;           • Discussion           • Problem Solving		No	Pone Pone Pone Pone Pone Done Done Done Done
	1.         2.         3.         4.         5.         6.         7.         8.         9.	Data Classification           The teacher designs and prepares lesson plans           The teacher designs and arranges learning objectives           Teachers prepare learning resources           The teacher prepares teaching tools and materials           Teachers prepare and develop learning strategies           which will be used           The use of media is adjusted to the material presented           Students get the same opportunity to involved in the learning process           Classes are conditioned in active student learning           The strategies used vary, among others;           • Discussion           • Problem Solving           • Debate		No	Pone Pone Pone Pone Pone Done Done Done Done
	1.         2.         3.         4.         5.         6.         7.         8.         9.	Data Classification           The teacher designs and prepares lesson plans           The teacher designs and arranges learning objectives           Teachers prepare learning resources           The teacher prepares teaching tools and materials           Teachers prepare and develop learning strategies           which will be used           The material is explained in an understandable way           The use of media is adjusted to the material presented           Students get the same opportunity to involved in the learning process           Classes are conditioned in active student learning           The strategies used vary, among others;           Discussion           Problem Solving           Debate           Role Play		No	Pone Pone Pone Pone Pone Done Done Done Done

1	Information Research		
11.	The media platforms used by teachers when do learning online classes; WhatsApp     Google Meet	1	3/Media
	Google Classroom		
12.	be delivered	V	Pore
13.	existing learning	V	Done
14.	The use of strategies according to students' conditions	1	Pone
15.	The teachers sometime use English and Bahasa when learning		Done
16.	The teacher assesses student activity in the process everyday English learning		Pone
17.	Students have the desire, courage in conveying the needs and obstacles faced in the learning process activities	1	Done
18.	Students have the courage and opportunity to participate in learning process activities	V	Done
19.	Students display various efforts or learning activities in carrying out and completing activities learning to achieve success	V	Done
20.	Teachers try to encourage and motivate learning and active student participation	$\checkmark$	Done

Appendix D: Interview Guideline

#### **TEACHER INTERVIEW GUIDELINES**

Name of Teac	her :
Day/Date	:
Time	:
Objective	: To find out the most appropriate strategies in active
	learning in online English classes to maintain activeness.
1. What is y	our opinion about teaching activities in online learning?
2. What do	you think about the importance of learning English in
online cla	sses?
3. What diff	iculties or obstacles did you experience in carrying out
online lea	rning?
4. What stra	ttegies do you often use when learning English during online
learning?	
5. Which str	ategy do you think is the most appropriate for you?
• Discu	ussion
• Probl	lem Solving
• Deba	te 🗖
• Role	•
• Peer	Teaching
• Jigsa	w 🗖
• Case	Study 🗖
• Infor	mation Research
6. Why this	strategy is appropriate for you when doing online
learning?	

- 7. How do you keep students to be <u>active</u> during online learning?
- 8. Are there any special provisions that you do to maintain student activity during online learning?

**Note:** For question No 5, checklist ( $\sqrt{}$ ) according the teacher answer

For question No 6, word strategy means that strategy from question no 5

## Teacher 1 (T1)

TE	ACHER INTERVIEW GUIDELINES	
Name of Teach	er : Prianti Sitohang .S.Pd.1	
Day/Date	: Friday, March 26th, 2022	
Time	: 08.00 - 09.00 AM	
Objective	: To find out the most appropriate stra	ategies in active
	learning in online English classe	es to maintain
	activeness.	
1. What is you	r opinion about teaching activities in online	learning?
	ou think about the importance of learning Er	
online class		
3. What diffic	sulties or obstacles did you experience in	carrying
out online l	earning?	
4. What strate	gies do you often use when learning Engli	ish during online
learning?		
5. Which strate	egy do you think is the most appropriate for	you?
<ul> <li>Discuss</li> </ul>	ion	Q
<ul> <li>Problem</li> </ul>	n Solving	
• Debate		
Role Pla	ay	
• Peer Te	aching	
<ul> <li>Jigsaw</li> </ul>		
Case Str	ıdv	
	tion Research	
6. Why this st	rategy is appropriate for you when doir	ng online
learning?		
7. How do you	keep students to be active during online le	earning?
	36.0 0 0 0 0 0	

8. Are there any special provisions that you do to maintain student activity during online learning?

Note: For question No 5, checklist ( $\sqrt{}$ ) according the teacher answer For question No 6, word strategy means that strategy from question no 5

# Teacher 2 (T2)

	TEACHER INT	ERVIEW GUIDELINES	
Na	ne of Teacher : Andike	Dharma Putra-S.PJ	
		, March 26th, 2022	
Tir		- 11.00 AM	
Ob	ective : To find	out the most appropriate strategies	in active
	learning activene	in online English classes to ess.	maintain
1.	What is your opinion ab	out teaching activities in online learnin	g?
2.	What do you think abou online classes?	t the importance of learning English i	n
3.	What difficulties or obsout online learning?	stacles did you experience in carryin	g
4.	c	often use when learning English duri	ng online
5.	Which strategy do you th	nink is the most appropriate for you?	
	<ul> <li>Discussion</li> </ul>		
	<ul> <li>Problem Solving</li> </ul>		
	• Debate		
	Role Play		
	<ul> <li>Peer Teaching</li> </ul>		
	<ul> <li>Jigsaw</li> </ul>		
	Case Study		
	<ul> <li>Information Research</li> </ul>	:h	
6.	Why this strategy is a	ppropriate for you when doing onlin	ne
	learning?		
-	Handa you keen studer	ts to be active during online learning	0

- 7. How do you keep students to be active during online learning?
- 8. Are there any special provisions that you do to maintain student activity during online learning?

**Note:** For question No 5, checklist ( $\sqrt{}$ ) according the teacher answer

For question No 6, word strategy means that strategy from question no 5

### Teacher 3 (T3)

TEACHER	INTERVIEW	GUIDELINES
---------	-----------	------------

TEACHER INTERVIEW GUIDELINES
Name of Teacher : Rizkiah Hasma - SP3
Day/Date : Fridary, March, 26th, 2022
Time : 13.00 - 14.00 PM
Objective : To find out the most appropriate strategies in active
learning in online English classes to maintain
activeness.
1. What is your opinion about teaching activities in online learning?
2. What do you think about the importance of learning English in
online classes?
3. What difficulties or obstacles did you experience in carrying
out online learning?
4. What strategies do you often use when learning English during online
learning?
5. Which strategy do you think is the most appropriate for you?
• Discussion
Problem Solving
• Debate
• Role Play
Peer Teaching
Jigsaw     Case Study     Information Research
Case Study
Information Research
6. Why this strategy is appropriate for you when doing online
learning?
7. How do you keep students to be active during online learning?

8. Are there any special provisions that you do to maintain student activity during online learning?

**Note:** For question No 5, checklist ( $\sqrt{}$ ) according the teacher answer For question No 6, word strategy means that strategy from question no 5 Appendix E: Table Answer of The Teacher

NO	Interviewer and Teacher	Question and Answer
	Interviewer	What is your opinion about teaching activities in online
		learning?
1.	Teacher 1 (T1)	Teaching activities in online learning are quite
		challenging in my opinion because they are very
		different from face-to-face learning, where online
		learning requires extra attention to do it.
	Interviewer	What do you think about the importance of learning
		English in online classes?
	Teacher 1 (T1)	The importance of learning English in online classes
2.		because this lesson is very important for future student
		and this subject must be followed both offline and onlin
		at this time. For the sake of the children's provision in
		the future.
3.	Interviewer	What difficulties or obstacles did you experience in
		carrying out online learning?

101

	Teacher 1 (T1)	Constraints may often be the network can be
		intermittent (interference), if the difficulty is it may be a
		little difficult to manage students in online classes which
		require very clear direction and patience to deal with it.
	Interviewer	What strategies do you often use when learning English
4.		during online learning?
	Teacher 1 (T1)	The strategy I use most often when doing online
		teaching is discussion.
	Interviewer	Which strategy do you think is the most appropriate for
5.		you? (Discussion, Problem Solving, Debate, Role Play,
		Peer Teaching, Jigsaw, Case Study, Information
		Research)
	Teacher 1 (T1)	The most appropriate strategy in my opinion is
		discussion.
6.	Interviewer	Why this strategy is appropriate for you when doing
		online learning?
	Teacher 1 (T1)	Why discussion because discussions are very easy to do
		and students are also more open or brave to provide
		responses or questions if they still don't understand the
		material being presented or discussed, don't demand the
		possibility not to use other strategies if I personally I

		for this discussion start is some inlastic
		prefer Using discussion strategies, especially during
		online learning, is a bit difficult to apply other strategies.
		Have you ever tried another strategy, maybe it's a little
		less than optimal to do in my class.
7.	Interviewer	How do you keep students to be active during online
		learning?
	Teacher 1 (T1)	The way students are always active in online learning, I
		usually always give clear directions, and timely appeals
		because during online learning the learning time is
		slightly reduced than usual, unlike face-to-face learning.
8.	Interviewer	Are there any special provisions that you do to maintain
		student activity during online learning?
	Teacher 1 (T1)	Specific provisions that I do so that students are active
		in class during online learning:
		a. I sent an early notification message on WhatsApp's
		group at night after Isya to the students, especially
		class VII A that tomorrow at 09.15-10.15 AM
		English lesson will start, don't forget to prepare the
		Google Meet application and fill out the absence via
		google form, the link will be shared on Google
		Classroom 15 minutes before class starts.

- b. I first share the learning materials in the Google
   Classroom group after the morning or evening prayers.
- c. When at Google Meet I ask the students to always have their camera active because there is a separate assessment and for the use of the microphone when I speak, I ask them to turn off the microphone or I will mute.
- I often do learn openings on Google Meet by holding quizzes first so that students feel entertained.
- e. During the discussion, I invite the students to ask questions and provide feedback if they still don't understand.

NO	Interviewer and Teacher	Question and Answer
	Interviewer	What is your opinion about teaching activities in online learning?
1.	Teacher 2 (T2)	Teaching activities during this online learning period can be said to have advantages and disadvantages, from me it's easier to do, anywhere, and not exhausting, I

**Interview Teacher 2 (T2)** 

		think the dependence on the insert of the strict of
		think the drawbacks are our laziness as teachers if we do
		it often and allhamdulillah in our school. using a hybrid
		system, in a week there are 2x English subject meetings
		so first online meetings and then offline meetings.
	Interviewer	What do you think about the importance of learning
		English in online classes?
	Teacher 2 (T2)	Yes, it is very important because this English course will
2.		be used for them in the future until they graduate to high
2.		school or in their future, that's why learning English is
		still being carried out even though during a pandemic
		like this it is done online so that they can always learn
		English anywhere and anytime.
	Interviewer	What difficulties or obstacles did you experience in
		carrying out online learning?
	Teacher 2 (T2)	Constraints may often be that the network can be
3.		intermittent (interference), if the difficulty is it may be a
		little difficult to manage students in online classes which
		require very firm, clear direction and a sense of patience
		in dealing with situations.
1	Interviewer	What strategies do you often use when learning English
4.		during online learning?

	Teacher 2 (T2)	During online learning, I often use peer teaching
		strategies.
	Interviewer	Which strategy do you think is the most appropriate for
		you? (Discussion, Problem Solving, Debate, Role Play,
		Peer Teaching, Jigsaw, Case Study, Information
5.		Research)
	Teacher 2 (T2)	In my opinion, the most appropriate strategy in my class,
		especially VII B during online learning, is peer
		teaching.
	Interviewer	Why this strategy is appropriate for you when doing
		online learning?
	Teacher 2 (T2)	Because the peer teaching strategy focuses on the
		students to understand the material that I convey and
		then re-delivered by the selected students that day to
6.		their friends to convey their understanding. So I do this
0.		strategy to train my students' confidence in things that
		challenge their nervousness so that they are always
		ready in the future to face such situations. And also to
		check students' understanding whether he listens when I
		explain or just listens but comes out in the left ear, that's
		where I judge my students.

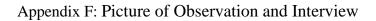
	Interviewer	How do you keep students to be active during online		
		learning?		
	Teacher 2 (T2)	The way to keep students active in online learning is by		
		giving clear directions, for example in WhatsApp's		
7.		group or in Google Classroom. We urge them to always		
7.		turn on the camera when studying at Google Meet,		
		always ask if they are welcome and include games like		
		Quizzz, watch videos from YouTube or other		
		supporting applications so that students always enjoy		
		class.		
	Interviewer	Are there any special provisions that you do to maintain		
		student activity during online learning?		
	Teacher 2 (T2)			
	Teacher 2 (T2)	student activity during online learning?		
0	Teacher 2 (T2)	student activity during online learning? Special provisions to keep students active in class if		
8.	Teacher 2 (T2)	student activity during online learning? Special provisions to keep students active in class if from me there are several:		
8.	Teacher 2 (T2)	<ul><li>student activity during online learning?</li><li>Special provisions to keep students active in class if from me there are several:</li><li>a. First, I give a notification to the students that I will</li></ul>		
8.	Teacher 2 (T2)	<ul> <li>student activity during online learning?</li> <li>Special provisions to keep students active in class if from me there are several:</li> <li>a. First, I give a notification to the students that I will make a list of who will get a turn every Monday for</li> </ul>		
8.	Teacher 2 (T2)	<ul> <li>student activity during online learning?</li> <li>Special provisions to keep students active in class if from me there are several:</li> <li>a. First, I give a notification to the students that I will make a list of who will get a turn every Monday for class VII B in the English subject at 11.25-12.15</li> </ul>		

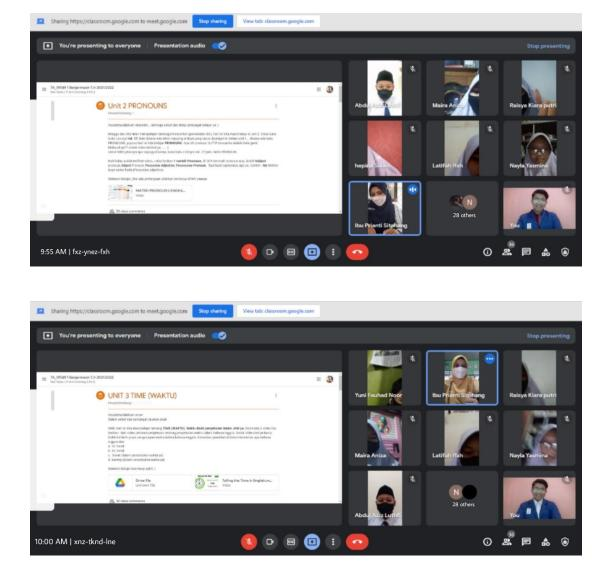
- b. The students I appointed earlier were able to convey on Google Meet the material that I conveyed that day because the material was always distributed earlier in the evening, before the day the student redelivered the material that I conveyed earlier, so they had to read it first materials, books, and links that I share in Google Classroom and listen to my explanations. Then they convey their understanding.
- c. I urge other students to open their cameras and pay attention and listen to their friends who are delivering the material and can also ask questions if there is something they still don't understand.
- d. Here I emphasize to students so that all students can be confident and should not laugh at their friends if their friends deliver material or make mistakes, more precisely we respect friends who are performing.
- e. If the student who delivered the material was not appropriate or did not understand, I as a teacher will help them.

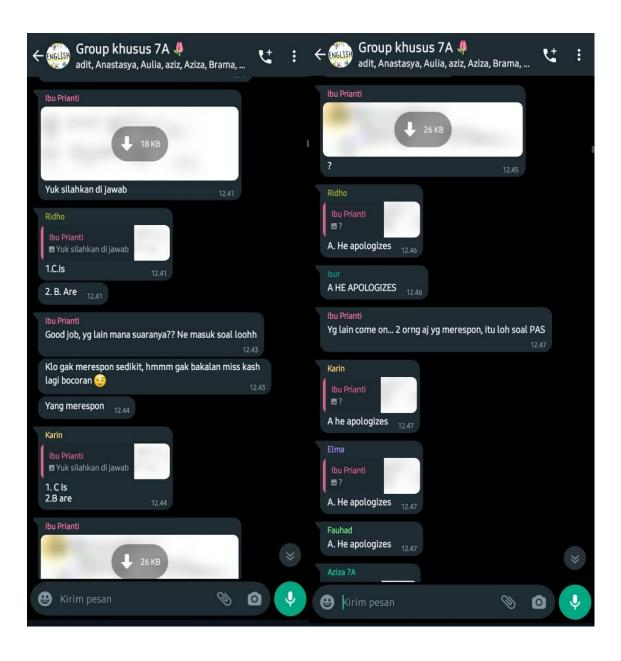
NO	Interviewer and Teacher	Question and Answer
	Interviewer	What is your opinion about teaching activities in online
		learning?
	Teacher 3 (T3)	In my opinion, teaching in online learning is a bit
1.		difficult, it's easy, because sometimes I just get confused
1.		by the many incoming chats and the many uses of the
		application on this cellphone, it's a bit difficult for me to
		focus, but I get used to it so that I can be maximum in
		teaching the children of class mothers. VII C's.
	Interviewer	What do you think about the importance of learning
		English in online classes?
	Teacher 3 (T3)	The importance of learning English in online classes is
2.		very important and insyallah, it will be used in the future
<i>L</i> •		and also when online it makes it easier for students to
		learn listening skills so that they listen more clearly,
		face-to-face usually uses speakers that can break the
		sound.
2	Interviewer	What difficulties or obstacles did you experience in
3.		carrying out online learning?

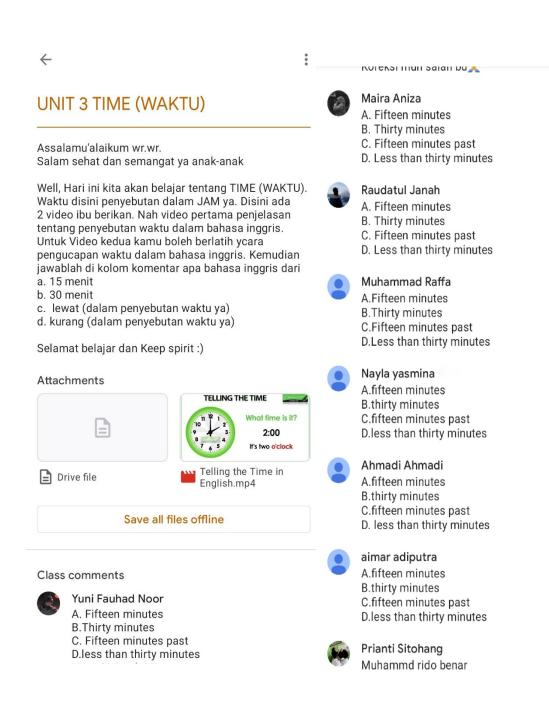
	Teacher 3 (T3)	My difficulty when learning online is that I can't focus
		if there are too many message notifications and
		sometimes the network becomes an obstacle and also
		breaks up when I'm talking what my students say.
	Interviewer	What strategies do you often use when learning English
4.		during online learning?
4.	Teacher 3 (T3)	The strategy that I often use when learning English
		online is the debate strategy.
	Interviewer	Which strategy do you think is the most appropriate for
		you? (Discussion, Problem Solving, Debate, Role Play,
_		Peer Teaching, Jigsaw, Case Study, Information
5.		Research)
	Teacher 3 (T3)	The most appropriate strategy for me when learning
		online is just <b>debate</b> .
	Interviewer	Why this strategy is appropriate for you when doing
		online learning?
	Teacher 3 (T3)	Why this debate strategy is very suitable for me is
6.		because I adjust the conditions of the students,
		especially class VII C, in which class VII C they want
		to learn debate but in the context of debate in learning
		they don't corner others, looking for solutions to the

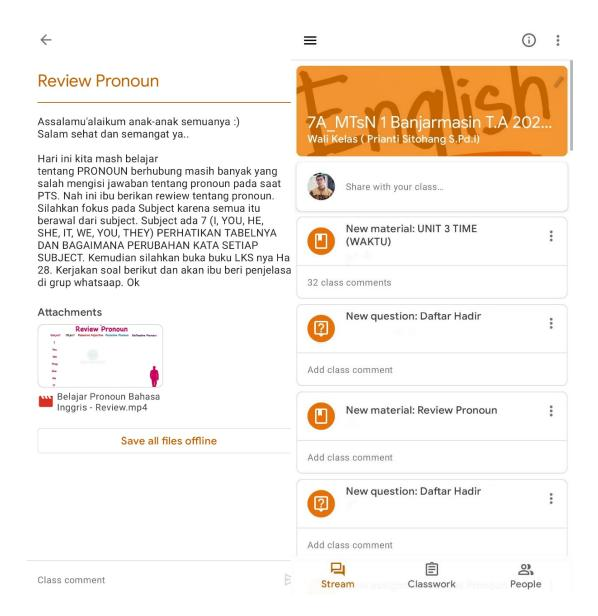
	problems I give based on their own thoughts. each	
		learn critically.
	Interviewer	How do you keep students to be <u>active</u> during online
		learning?
	Teacher 3 (T3)	How do I maintain student activity in online classes, in
7.		my opinion, clear and entertaining directions are given
		if during learning, for example, "let's keep the camera
		open, sit relaxed and always be grateful that we can still
		do learning even online" that's what I usually say.
	Interviewer	Are there any special provisions that you do to maintain
		student activity during online learning?
	Teacher 3 (T3)	There are special provisions in my class so that they are
		orderly and active in class, such as always opening the
8.		camera and not disturbing when I explain the material,
		during the debate, don't fight over speaking, raise your
		hands before speaking, and try to speak good and polite
		words using English. Those who are not fluent, allow

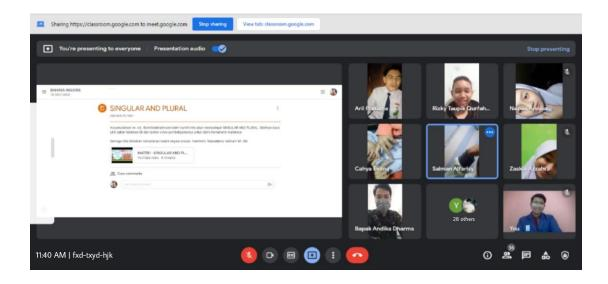


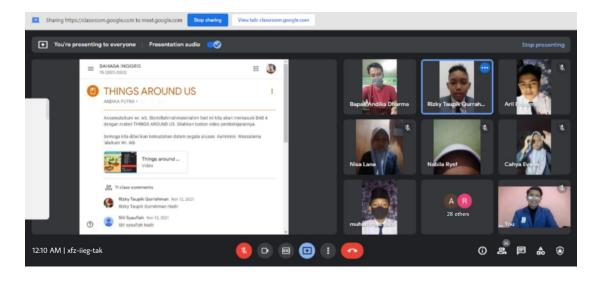












#### $\leftarrow$

## CARDINAL AND ORDINAL NUMBER

Assamulaikum wr. wb. Bismillahirrahmanirrahim hari ini kita akan memasuki BAB 3 dengan materi CARDINAL AND ORDINAL NUMBER. Silahkan buka LKS halaman 38 bagian C, kemudian tonton video pembelajarannya untuk penjelasan lebih lengkapnya.

:

Minggu depan kita akan melaksanakan PTS, materinya BAB 1 dan BAB 2 Jadi bagi yg belum melengkapi tugas tugasnya, segera d lengkapi sebelum menghadapi PTS

Jangan lupa untuk mengisi daftar hadir kalian setiap mata pelajaran Bahasa Inggris

Semoga kita diberikan kemudahan dalam segala urusan. Aamiinnn. Wassalamu 'alaikum Wr. Wb

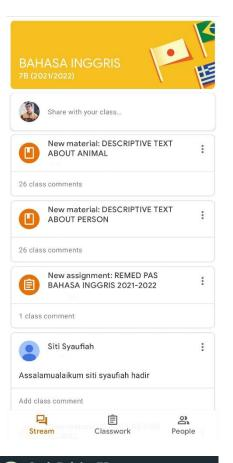
#### Attachments

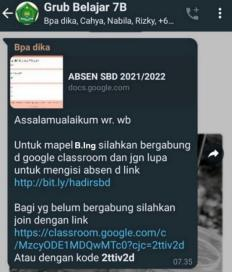


Cardinal and Ordinal Number Bahasa Inggri...

CO ABSEN B. INGGRIS 2021/2022

Ð





....

# THINGS AROUND US

Assamulaikum wr. wb. Bismillahirrahmanirrahim hari ini kita akan memasuki BAB 4 dengan materi THINGS AROUND US. Silahkan tonton video pembelajarannya.

Semoga kita diberikan kemudahan dalam segala urusan. Aamiinnn. Wassalamu 'alaikum Wr. Wb

#### Attachments



Things around us.mp4

Save all files offline



Hana Hasibah Hadir

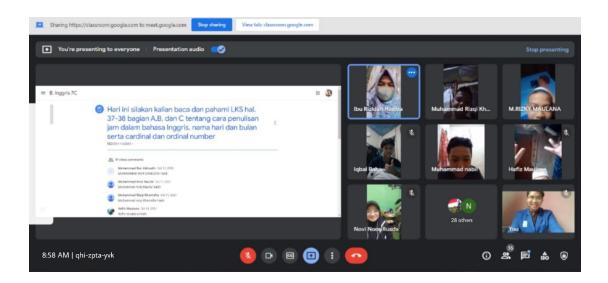
**Fathir Rizky** Muhammad Fathir Rizky hadir  $\leftarrow$ 

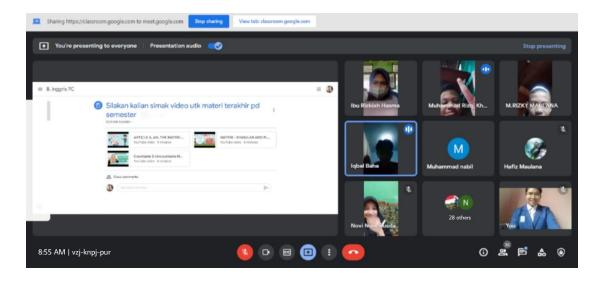
•

Class comments



 $\leftarrow$ 





.

#### $\leftarrow$

Hari ini cilakan kalian baca dan

Naila Karimah

Naila karimah hadir

Novi Noor Rusda

Nove Noor Rusda hadir

Najwasalsabila Puteri

Najwa Salsabila Puteri hadir

### : <

Naila Karimah rimah hadir or Rusda or Rusda hadir alsabila Puteri alsabila Puteri hadir a Rahmatullah Rahmatullah hadir FARADILLA faradilla hadir labila labila hadir abin abin hadir aily ına hadir a Mida hadir sabila Isabila hadir

Suyati Email Angel maulidia hadir

> Aisyah Nabilla Aisyah nabilla hadir

Class comment

	kalian baca dan 1 37-38 bagian	•	Naila kai
pahami LKS hal. 37-38 bagian A,B, dan C tentang cara penulisan jam dalam bahasa Inggris, nama			Novi No Nove No
The second se	serta cardinal dan	•	Najwasa Najwa Sa
		- 😩	<b>Radhitya</b> Radhitya
Class comments		•	Al MIRA Al mira f
Muhammad Nur MUHAMMAD NU	r Zainudin JR ZAINUDIN hadir		<mark>Khaira N</mark> Khaira N
Muhammad Ani Muhammad Anis			<b>cahaya</b> a Cahaya a
Muhammad Rize Muhammad rizq	<b>qi Khairidha</b> Ii Khairidha hadir		Muna Na Naily Mu
Hafiz Maulana Hafiz maulana h	adir		<b>Rahmida</b> Rahmida
M.RIDHO ALFIA M.RIDHO ALFIAI			llma Sals ILMA sa

≡ 0	:	$\leftarrow$
B. Inggris 7C		Kerjakan seperti contoh, tulis soalnya dan foto jawabannya, upload ke google class ini Contoh : ubah ke b. Inggris !
Share with your class  New material: Utk hari ini cukup		- jam 11 tepat : it is eleven o'clock - jam 1 lewat 12 menit : it is twelve
simak video pembelajaran nya ya	•	past one - jam 1 kurang 12 menit : it is twelve to one
RIZKIAH HASMA Utk tugas tertulisnya boleh di foto dan kirim ke V	: WA	Contoh lainnya bisa di lihat juga di hal. 37-38 100 points
Add class comment		Add class comment
RIZKIAH HASMA Utk hafalan nya cukup kirim lewat rekaman suar saja ke wa ibu	* *	<ol> <li>Jam 11 lewat 15 menit</li> <li>Jam 8 tepat</li> <li>Jam 12 tepat</li> <li>Jam 3 kurang 10 menit</li> <li>Jam 7 tepat</li> <li>Jam 4 lewat 25 menit</li> <li>Jam 10 kurang 5 menit</li> </ol>
Add class comment		Your work No due date
Image: ClassworkPeople	e	+ Add work













### **CURRICULUM VITAE**

### I. Personal Details

Name	: Akhmad Zaini
Place and Date of Birth	: Amuntai, December 02 <sup>nd</sup> , 1999
Gender	: Male
Marital Status	: Single
Religion	: Islam
Nationality	: Indonesia
Father's Name	: H. Nurjani
Mother's Name	: Hj. Wahidah
Siblings	: Muhammad Yulianor

# II. Formal Educational Background

2005 - 2007	: Kindergarten of RA Darul Muallafin Amuntai
	(TK RA Darul Muallafin Amuntai)
2007 - 2012	: State Elementary School of 2 Antasari Amuntai
	(SD Negeri 2 Amuntai)
2012 - 2015	: State Junior High School of 4 Amuntai
	(SMP Negeri 4 Amuntai)
2015 - 2018	: State Senior High School of 1 Amuntai
	(SMA Negeri 1 Amuntai)
2018 - 2022	: English Education Department of Antasari State Islamic
	University Banjarmasin
	(UIN Antasari Banjarmasin)

## **III. Organization Experience**

2015 - 2016	: Member of English Club
2016 - 2017	: Member of Teater Sampana
2017 – Now	: Member of Sanggar Air Hulu Sungai Utara
2018 - 2021	: Member of English Students Association (ESA)
2019 - 2020	: Member of Lembaga Dakwah Kampus Nurul Fata (LDK)
2020 - 2021	: Member of Himpunan Mahasiswa Islam (HMI)

2021 - 2022	: Head of commission I of Senat Mahasiswa Fakultas Tarbiyah
	dan Keguruan (FTK) UIN Antasari Banjarmasin
2022 - 2024	: Treasurer of Dewan Perwakilan Kecamatan (DPK) Komite
	Nasional Pemuda Indonesia (KNPI) Amuntai Tengah