

KEMENTERIAN AGAMA REPUBLIK INDONESIA UNIVERSITAS ISLAM NEGERI ANTASARI BANJARMASIN

Jalan A. Yani Km. 4.5 Banjarmasin 70235 Telepon (0511) 3257627 Faksimili (0511) 3254344 e-mail: info@uin-antasari.ac.idwebsite: www.uin.antasari.ac.id

SURAT KETERANGAN HASIL UJI PLAGIASI

Nomor : B-348/Un.14/I.3/KP.07.6/08/2022

Yang bertanda tangan di bawah ini :

Nama	:	Dr. Hj. Nida Mufidah, M.Pd
NIP	:	196512141992032002
Pangkat/Gol	:	Pembina / IV a
Jabatan	:	Wakil Rektor Bidang Akademik dan Kelembagaan/ Ketua Pelaksana Evaluasi Karya Ilmiah UIN Antasari Banjarmasin.

Telah memeriksa uji plagiasi dengan menggunakan www.turnitin.com kepada :

Nama NIP Pangkat/Gol Jabatan Karya Ilmiah	:	Dr. Hj. Raida Asfihana, S.Pd, M.Pd 198311302006042003 Pembina (IV/a) Lektor Integrating Technological Pedagogical Conten
Hasil Uji Plagiasi	:	Knowledge into Video Making Activities : Learning from Practice 7.%
Rekomendasi	;	Baik dengan Hasil 7%

Demikian surat keterangan ini dibuat untuk dapat dipergunakan sebagaimana mestinya.

jarmasin, 8 Agustus 2022 nemeriksa Mida Mufidah, M.Pd (INE

Integrating Technological Pedagogical Content Knowledge into Video Making Activities: Learning from Practice

by Raida Asfihana & Yansyah

Submission date: 24-Mar-2022 09:34PM (UTC+0000) Submission ID: 1792135583 File name: 19_1_27_BR_11_Raida_Yansyah_343-351.pdf (639.97K) Word count: 4517 Character count: 25285





Integrating Technological Pedagogical Content Knowledge into Video-Making Activities: Learning from Practice

Raida Asfihana

Universitas Islam Negeri Antasari, Indonesia

Yansyah

Universitas Muhammadiyah Banjarmasin, Indonesia

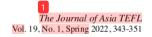
Introduction

In recent years, the inclusion of technology in the classroom is getting more extensive for the purpose of enhancing learning. The use of digital technologies for teaching offers benefits, such as promoting learners' autonomy (Fernandez, 2010; Hsieh & Hsieh, 2019), increasing students' motivation (Cooper & Brna, 2010), and facilitating collaborative learning (Calloway-Graham et al., 2016). However, these benefits require teachers to not only understand the technology itself, but also be aware of how to use it according to the learning objectives or instructional goals. Using technology without having clear instructional goals will only provide fun for the students. After the class, however, students may forget what they have learned with the technology. Koehler and Mishra (2006) emphasized that only introducing technology is not enough because teachers' knowledge of the content and pedagogy—teaching methods and practices—also play an important rol

Drawing from Shulman's (1986) idea of pedagogical content knowledge, Koehler and Mishra (2006) proposed the technological pedagogical content knowledge (TPACK) framework to embrace the integration of technology in teaching. They have argued that technology alone does not promote change, but it is the teacher's strategy which has a pivotal role in technology integration that can contribute to the improvement of the students' learning outcomes. TPACK covers three domains of knowledge, including content (subject matter to be taught), technology (digital media used for teaching), and pedagogy (strategies and method used for teaching) (Koehler & Mishra, 2005) After this idea was introduced, TPACK has been widely researched (Brinkley-Etzkorn, 2018; Nazari et al., 2019; Reyes Jr. et al., 2017; Tanak, 2020).

In the Indonesian context, TPACK has been studied by some researchers. Drajati et al. (2018) surveyed 100 Indonesian teachers about their TPACK literacy. They found that many of the respondents had applied technology in their classroom, but the TPACK term was relatively new for them. Nurhadi et al. (2018) showed from the results of their survey that most pre-service Indonesian vocational high school teachers had good skills in using technology, but more limited skills in teaching the materials effectively. Another study carried out by Koh et al. (2018) concluded that Indonesian teachers' understanding of TPACK could be developed through a multi-pronged approach. Most previous studies investigated teachers' perceptions, but rarely captured the TPACK implementation in the classroom. Therefore, little





is known about the detailed steps for implementing a TPACK-based lesson. In addition, TPACK research in higher education contexts is also limited (Reyes Jr. et al., 2017). The present study attempts to fill this gap. This study focuses on answering the research question on how a video-making activity promotes the development of pre-service teachers' TPACK and how the students respond to the task.

Method

The Study

This study employed a case study design. It enabled the researchers to capture the stude 11 experiences during the implementation of VMA (Kusumaningputri & Widodo, 2018; Yin, 2003). This study was conducted in a state Islamic university located in South Kalimantan, Indonesia. Thirty-one university students (consisting of 7 males and 24 females) who enrolled in the Grammar III class were invited to be the participants in the study. Since they were majoring in English language teaching, they were expected not only to understand the use of grammar, but also how to teach it. The Grammar III class was the third in a series of four grammar courses offered in the English department. Topics learned in this class were the passive voice, gerunds, infinitives, noun clauses, and adjective clauses. Before attending this course, participants had taken two grammar classes in the previous semesters. In addition, they also took a Teaching English as a Foreign Language (TEFL) course in the previous semester, so these students had knowledge about strategies and methods for teaching English.


Data Collection and Analysis

Observation was used to record the empirical data. One of the researchers was the lecturer of the Grammar III class, so she had access to observe all the activities in the classroom. The observation was carried out to capture the students' participation and interaction, and also to analyze the lesson. The observation was conducted for 10 weeks during the implementation of the VMA. The lecturer took notes on what happened in the classroom in her teaching journal.

Students' work artefacts (the video product) were also collected to observe what they have learned. The artefacts helped the researcher to identify the students' ability in utilizing the video editor, their understanding toward the subject matter, and their strategies to include instructional benefits. In addition, interviews were also employed to get detailed data of the students' responses toward the VMA. Prior to the data collection, all participants were asked to provide their consent. They were informed that all data in this research would be reported in a publication. They, however, understood that they would remain anonymous to keep their privacy. The researchers also had asked permission to collect and use their video products for analysis and as ex 15 ples displayed in the report. All the data gathered from observations, students' work artefacts, and interviews were transcribed and analyzed qualitatively using content analysis techniques (Mayring, 2000).

Findings and Discussion

The findings are divided into two themes to answer the research questions in this study: the implementation of the VMA and the students' responses toward the task.



The Implementation of the VMA

Before further discussing the VMA implementation, it is better to define what VMA in the present research is. The VMA was adapted from Harmer's (2001) idea about grammar lectures. A grammar class is frequently associated with being a boring subject, which requires the students to listen to the teachers explain language rules. Harmer suggests that students in a more advanced grammar class can be requested to make a video lesson for teaching their classmates. This kind of activity can trigger students to be more creative in learning the grammar concept, so their engagement during the course can be maintained. Inspired by this idea, the VMA was modified by adding some activities to promote not only the students' knowledge about the video making, but also knowledge about the grammar topics and the way to present them appropriately.

The first step was establishing the students' content knowledge (CK). University students were expected to be more autonomous learners, so they were grouped (consisting of three or four students) to study a grammar topic assigned to them. In the first meeting, they were told about the VMA and the purposes and goals of the project. After that, they were required to make a summary of the topic. In addition, they needed to create a worksheet as a means to measure their students' (audience) understanding after the video presentation. In the second meeting, the students were scheduled to have a consultation with the lecturer. The purpose of the consultation was to make sure that the students had a good understanding of the grammar concept they were going to present. In the meeting, each group explained their summary and worksheet.

In creating the groups, the lecturer was concerned with making sure that everyone in the group was active. Borrowing Widodo's (2016) ideas for assigning students into a certain role, the lecturer asked one of the group members to be the leader. The leader had a responsibility to share every member's job description. The leader needed to report to the lecturer what was done by every student during the video creation. Based on the report, they shared their roles into these three categories: the planner (to summarize the materials), the video maker (to create the video), and the presenter (to lead the presentation). Although each member had their own responsibility, they were encouraged to work collaboratively.

The second step was video making. In this stage, the students were exposed to several examples of grammar lecture videos. The examples were mostly taken from YouTube. They were also told some principles for effective educational videos. According to Brame (2017), three elements to consider in developing educational video are: cognitive load, students' engagement, and active learning. Simply, cognitive load principles require the video designer to manage the intrinsic cognitive load in order to ease the information process. Intrinsic cognitive load refers to the efforts made by the learners to understand the complexity of the tasks or the concepts being introduced (Paas & Sweller, 2014). Thus, new and complex information should be split into chunks, so learners can easily understand the concepts. Using keywords, eliminating complex background, and structuring the video are some strategies for meeting this principle. Students' engagement can be maintained by making the video duration brief. Last, complementing the video with interactive questions is one technique to make the students experience active learning during the video presentation. Inserting some questions during the video presentation can give a testing effect, which will require the students to recall information from what they have watched. By giving questions, it will add the amount of interaction which eventually will help to build a conducive classroom atmosphere (Truong, 2021). In addition, these questions can serve as a self-assessment for students to measurge ir understanding of the presented grammar concept.

The interaction between technological, pedagogical, and content knowledge were emphasized in the video making step. Knowing how to edit the video was not enough because the presenters also need to consider that their content was well presented and engaging for the students (audiences). For this purpose, the lecturer acted as the facilitator who assured that the students' grammar video concept met the principles of effective educational video as mentioned above. She made a simple guide that the video



should consist of at least three parts: explanation of the grammar concept, examples, and exercise. Figures 1, 2, and 3 are an example of the students' work.

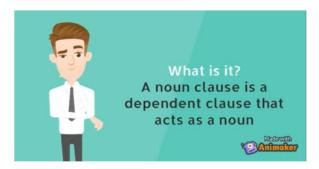


Figure 1. The explanation of the grammar concept.

	Let me show you the example
She -	You must decide how much money you want to spend
IN I	Controller


Figure 2. Examples for the grammar topic explained.



Figure 3. Exercise for the grammar topic explained.

This video making stage needed three weeks to complete. The first week was used to explore some examples of videos, to give a lecture, and to have a discussion on effective educational videos. The second week, the students experienced the video making process and the third week was for consultation as well as revision (if necessary). The duration of the video was limited to 10 minutes maximum and 5 minutes minimum. This brief duration was set to satisfy the engagement principle (Brame, 2017) and was intended to prevent the audiences from getting bored while watching a long grammar video.

After the video was made, the next step was the video presentation. This activity aimed to promote the students' pedagogical content knowledge about how to deliver the materials and assess their students'



comprehension. Each group spent 10 minutes displaying their videos followed by 20 minutes for the exercise. In the exercise, the audience participants completed the grammar worksheet. Next, the presenters invited their classmates to check their answers and hold a discussion. After the presentation, if the time allowed, the audience still had the chance to ask some questions to the presenter about the grammar topic. This activity was considered time consuming because it took five meetings for all groups to present their videos. Therefore, in future implementations of this VMA, it is recommended to take this step into the flipped classroom concept. The students can watch the video at home, so the class activities can be focused on helping them do tasks.

Last, after the presentation, each group received feedback from the lecturer and the students (audiences). The purpose of this activity was to improve the quality of their presentation performance and their videos. Each student had a simple rubric to assess the presenter's performance. This rubric was in the form of a Likert-scale which asked their agreement with four presentation elements: 1) whether the grammar topic explained was clear, 2) whether the video presentation was interesting, 3) whether the whole presentation helped them to learn the grammar, and 4) whether the exercise was given appropriately to assess their grammar comprehension. The scale was set from 1, which meant *strongly disagree*, up to 4, which meant *strongly agree*. They also could provide written comments in the rubric. After each student filled in the rubric, they gave it to the presenter. This activity was designed to keep every student in the audience actively involved in the lesson, not only the presenters. At the end of the lesson, the presenter also received some comments from the lecturer. The rubric for feedback is presented in Figure 4.

Presenter : Topic : Direction: While watching the video presentation, please give rating. You can give a mark (X) on the column for the rating. This is the meaning of each score. 1 = strongly disagree 2 = disagree 3 = agree 4 = strongly agree

	Rating			
Statement	1	2	3	4
The presenter explained the grammar concept clearly				
The video presentation was interesting				
The video presentation helped you to understand the grammar concept				
The exercise provided by the presenters appropriately measured your				
grammar comprehension				

Do you have comments to improve their video presentation? Write down here.

Figure 4. Rubric for audience feedback.

Based on the lecturer's observation notes, not all activities ran well. There were also some problems during the implementation, including some audiences only enjoyed the video presentation, but not the follow-up activities. Some students were still passive in the after-presentation activity. Some of them were reluctant to ask questions. When this situation happened, it was the lecturer who raised questions regarding the topic explained. Although in the follow-up activity the students were asked to answer the grammar worksheet made by the presenters, the lecturer felt that asking questions was still necessary to



make sure that they understood the materials. In addition, she also recognized that not all groups followed her suggestions for the video revision. Consequently, some videos did not meet the expected criteria.

Apart from those factors it can be noticed that the VMA activities in this classroom-based study reflected the integration of technological pedagogical and content knowledge (TPACK). The summary of how each activity promoted the TPACK elements is presented in Table 1.

TABLE 1

The VMA Activities and the TPACK Elements' Representation

Stage	The VMA activity	TPACK representation
1	Writing the summary of the materials and creating	This activity established the students' content
	the worksheet	knowledge (CK). Their mastery toward topic
		assigned was a requirement in this stage before
		they could make the video.
2	Video making activity	This activity facilitated the students to better
		understand the pedagogical (PK) and
		technological knowledge (TK) integration in
		creating teaching media. They had to apply the
		principles of effective educational video as well
		as to learn the technology for editing the video.
3	Video Presentation	This activity introduced the students to the
		integration of TPACK in teaching. At this stage,
		the students should plan the steps for the video
		presentation; from engaging the students during
		the presentation until measuring their
		comprehension by giving exercises and the
		grammar worksheet.
4	Feedback session	This activity informed the students on the quality
		of their grammar lecture video (TK & CK), the
		presentation (TPACK), and the assessment (PK).


The Students' Responses and the Growth of Their TPACK

The students' responses were gained from the interview session. For this purpose, the researchers recruited six students who voluntarily gave their consent to be interviewed. The semi-structured interview asked some questions regarding the learners' experience and responses toward the VMA, such as what apps they used to make the video, what efforts they made to meet the lecturer's expectation for the video, and what benefits they got from this activity. To keep their privacy, all names mentioned in this research were pseudonyms.

Regarding the video editor, those six students mentioned various applications such as Filmora, KineMaster, VideoScribe, InShot, and Animaker. These answers reflected the participants' familiarity with video editing applications and had good digital literacy, so they could operate the applications. This result supports the findings in Drajati et al. (2018) that most Indonesian teachers, including the preservice teachers, are able to use various digital media tool in their classroom. In excerpts from the interviews, Amara, Amir, and Amran relate their efforts to make the video.

I think a good video should be interactive and support the students' learning. I made the content of the video simple and easy to understand. To make the video interesting I learned how to edit. Before creating the video, I discussed the materials with my group and read from credible sources. We needed to make the students active and we should not explain wrong grammar concept. (Amara, Interview data)

I used Filmora to edit the video. Before, I had known how to edit a video. A good video, for me, should be brief and explain the materials simply and easy to understand. Therefore, before making the video, I attempted to simplify my explanation, so the audience could understand it at ease. (Amir, Interview data)



I think the maximum duration of good video for teaching is 10 minutes, to keep the students' attention. I used music background to make the students feel relax while watching. Our video should be interesting so the students engaged during the lesson. Besides, it is important to learn the content before making the video. (Amran, Interview data)

Analyzing their answers, we can recognize that the VMA was able to change the student beliefs in using technology for teaching. Amara and Amran's efforts to learn the grammar before making their video showcase their understanding that effective use of educational technology should be accompanied with a good understanding of the content (Koehler & Mishra, 2006). Their answers that a good video should be brief, simple, interesting, easy to understand, and should actively involve the students reveal their understanding toward the pedagogical content knowledge and reflect their knowledge of the principles for effective educational videos. Both types of knowledge should be possessed by a teacher so they would be able to create or select a video for instructional purposes.

Koehler and Mishra (2006) argued that the three component content, pedagogy, and technology should not be taught separately or it would be ineffective. Pre-service teachers should be exposed to experience the integration of TPACK to support them in integrating those three elements in their lessons. Moreover, students today are very familiar with technology, so knowing how to use it appropriately in the classroom will help the teachers keep the learners engaged. Supporting Reyes et al.'s (2017) recommendation, it is very important for university lecturers to introduce TPACK to pre-service teachers. In the future, the learning environment will be more technology-based, so we need to prepare them from now.


Conclusion and Implication

The VMA has four teaching steps: 1) establishing the students' content knowledge, 2) the video making stage, 3) video presentation, and 4) feedback. This study showcases findings that VMA enables pre-service teachers to enact the TPACK concept into their grammar materials presentation practice. The students become aware that a grammar lecture video should take some considerations from the content and pedagogicate spects to enhance the student learning outcomes. By implementing the VMA in a grammar class, pre-service teachers do not only learn the grammar topics, but also experiment with how to teach them through technology.

This classroom-based study provides practical implications for the teaching of grammar at the tertiary level. Teaching grammar using VMA offers some benefits. First, it pushes the students to be more autonomous in their learning. Second, the VMA can trigger their creativity as well as fostering a better comprehension toward the content because they need to teach it to their classmates. Lastly, the VMA can be a suitable alternative for university teachers to promote TPACK in their grammar course.

This study also highlights the importance of university teachers' role in Groducing the TPACK concept to their students. TPACK should be introduced by treating the content knowledge, the pedagogical knowledge, and the technological knowledge in an integrated manner. Therefore, university teachers can look for strategies for teaching grammar which not only require them to read and listen, but also to explain and to teach. In addition, integrating technology into lessons can help students to be more technologically literate, which has become an important 21st century skill.

The findings in this study support some recommendations for teachers to in grate TPACK into their classroom projects. When assigning a project related to the use of technology, it is important to consider the students' knowledge about the strategies to use it, not only to know the technology itself. Pre-service teachers need to be exposed to the principles of effective educational use of videos. During the COVID-19 outbreak or for the purpose of distance learning, a project-based classroom using VMA can be an effective alternative because it offers flexibility in learning. The students will discover the knowledge themselves, since the role of the teacher here is more of a facilitator. What teachers need to do is to plan careful steps for them on what to learn and what to do.



Acknowledgements

We are grateful to all parties who supported this research. Thanks to the English Department of UIN Antasari who gave permission to conduct and report this research. We also thank the students of Grammar III class who gave their consent to publish this classroom-based study.

The Authors

Raida Asfihana is a lecturer on English Education Department, UIN Antasari Banjarmasin in South Kalimantan, Indonesia. Her current activity is as a Ph.D. student at Post-Graduate Program of Universitas Negeri Makassar majoring in English Education Department. Her research interests involved teacher professional development, teaching language skills, and project-based learning enactment.

Faculty of Tarbiyah and Teacher Training UIN Antasari Banjarmasin Banjarmasin 70238, Indonesia Tel: +62511 3253939 Fax: +62511 3254344 Email: raidaasfihana@uin-antasari.ac.id

Yansyah (corresponding author) is currently teaching at the English Department, Universitas Muhammadiyah Banjarmasin, South Kalimantan, Indonesia. His research interests are technology-enabled language learning, teacher professional development, second language reading, and language materials development.

Department of English Education Universitas Muhammadiyah Banjarmasin Jalan S. Parman, Kompleks Rumah Sakit Islam South Kalimantan, Indonesia Tel: +625113363002 Email: yansyah@umbjm.ac.id

References

- Brame, C. (2017). Effective educational videos: Principles and guidelines for maximizing student learning from video content. *Cell Biology Education*, 15(4). https://doi.org/10.1187/cbe.16-03-0125
- Brinkley-Etzkorn, K. E. (2018). Learning to teach online: Measuring the influence of faculty development training on teaching effectiveness through a TPACK lens. *Internet and Higher Education*, 38, 28-35. https://doi.org/10.1016/j.iheduc.2018.04.004
- Calloway-Graham, D., Sorenson, C. J., Roark, J., Lucero, J., Sorenson, C. J., & Roark, J. (2016). Technology-enhanced practice courses and collaborative learning in distance education. *Journal of Technology in Human Services*, 34(3), 285-299. https://doi.org/10.1080/15228835.2016.1219898
- Cooper, B., & Brna, P. (2010). Supporting high quality interaction and motivation in the classroom using ICT: the social and emotional learning and engagement in the NIMIS project. *Education, Communication & Information*, 2(2-3), 113-138. https://doi.org/10.1080/1463631021000025321.001
- Drajati, N. A., Tan, L., Rochsantiningsih, D., & Zainnuri, H. (2018). Investigating English language teachers in Developing TPACK and multimodal literacy. *Indonesian Journal of Applied Linguistics*, 7(3), 575-582.

Fernandez, J. M. P. (2010). Learner autonomy and ICT: A Web-based course of English for psychology. *Educational Media International*, 37(4), 37-41. https://doi.org/10.1080/09523980050210457

Harmer, J. (2001). The practice of English language teaching. Longman.

- Hsieh, H. C., & Hsieh, H. L. (2019). What influences EFL students to learn beyond the classroom? Exploring students' learning behaviors and their usage of resources. *Educational Innovations and Applications*, 9(159), 561-564. https://doi.org/10.35745/ecei2019v2.143
- Koehler, M. J., & Mishra, P. (2005). What happens when teachers design educational technology? Journal of Educational Computing Research Environmental Science and Technology, 32(2), 131-152. https://doi.org/10.1021/acs.est.6b04302
- Koehler, M. J., & Mishra, P. (2006). Technological pedagogical content knowledge: A framework for teacher knowledge. *Teachers College Record*, 108(6), 1017-1054.
- Koh, J. H. L., Chai, C. S., & Natarajan, U. (2018). Developing Indonesia teachers' technological pedagogical content knowledge for 21st century learning (TPACK-21CL) through a multi-prong approach. *Journal of International Education and Business*, 3(1), 10-33.
- Kusumaningputri, R., & Widodo, H. P. (2018). Promoting Indonesian university students' critical intercultural awareness in tertiary EAL classrooms: The use of digital photograph-mediated intercultural tasks. *System*, 72, 49-61. https://doi.org/10.1016/j.system.2017.10.003
- Mayring, P. (2000). Qualitative content analysis. Forum Qualitative Sozialforschung/Forum: Qualitative Social Research, 1(2). https://doi.org/10.17169/fqs-1.2.1089
- Nazari, N., Nafissi, Z., Estaji, M., Marandi, S. S., & Wang, S. (2019). Evaluating novice and experienced EFL teachers' perceived TPACK for their professional development. *Cogent Education*, 6(1), 1-26. https://doi.org/10.1080/2331186X.2019.1632010
- Nurhadi, D., Purwaningsih, E., & Masjkur, K. (2018). Using TPACK to map teaching and learning skills for vocational high school teacher candidates in Indonesia. In A. G. Abdullah, I. Kustiawan, I. Widiaty, Ana, & T. Aryanti (Eds.), *Proceedings of the 5th UPI International Conference on Technical and Vocational Education and Training (ICTVET 2018)* (pp. 38-40). Atlantis Press. https://doi.org/10.2991/ictvet-18.2019.9
- Paas, F., & Sweller, J. (2014). Implications of cognitive load theory for multimedia learning. In R. E. Mayer (Ed.), *The Cambridge Handbook of Multimedia Learning, Second Edition* (pp. 27-42). Cambridge University Press. https://doi.org/10.1017/CBO9781139547369.004
- Reyes Jr., V. C., Reading, C., Doyle, H., & Gregory, S. (2017). Integrating ICT into teacher education programs from a TPACK perspective: Exploring perceptions of university lecturers. *Computers* and Education, 115, 1-19. https://doi.org/10.1016/j.compedu.2017.07.009
- Shulman, L. S. (1986). Those who understand: Knowledge growth in teaching. *Educational Researcher*, 15(2), 4-14.
- Tanak, A. (2020). Designing tpack-based course for preparing student teachers to teach science with technological pedagogical content knowledge. *Kasetsart Journal of Social Sciences*, 41(1), 53-59. https://doi.org/10.1016/j.kjss.2018.07.012
- Truong, K. D. (2021). Task-related motivational strategies in efl classrooms: A glimpse into teachers' and students' perceptions. *The Journal of Asia TEFL*, 18(2), 468-488. https://dx.doi.org/10.18823/ asiatefl.2021.18.2.6.468
- Widodo, H. P. (2016). Engaging students in literature circles: Vocational English reading programs. Asia-Pacific Education Researcher, 25(2), 347-359. https://doi.org/10.1007/s40299-015-0269-7
- Yin, R. K. (2003). Case study research: Design and methods. Sage.

(Received October 29, 2021; Revised February 24, 2022; Accepted March 18, 2022)

Integrating Technological Pedagogical Content Knowledge into Video Making Activities: Learning from Practice

		0	
ORIGINALITY REPO	रा		
% SIMILARITY IND	5% EX INTERNET SOURCES	1 % PUBLICATIONS	2% STUDENT PAPERS
PRIMARY SOURCES			
	nandle.net at Source		1
	iadoc.com at Source		1
Univ	mitted to Southern versity - Continuing	· · · · · · · · · · · · · · · · · · ·	re 1
Build Dev	-	K through We ded Learning P	bQuest rocess",
Inte	T 2020 Breaker Pag rnational Conferenc nnology (ICET), 2020	e on Education	n and <1
	nts.usq.edu.au		<1

7	Hulme, Moira, Smith, Rebecca, O'Sullivan, Rachel. "Ebook: Mastering Teaching: Thriving as an Early Career Teacher", Ebook: Mastering Teaching: Thriving as an Early Career Teacher, 2021 Publication	<1%
8	essay.utwente.nl Internet Source	<1%
9	idr.uin-antasari.ac.id	<1%
10	educationdocbox.com	<1%
11	ejournal.umm.ac.id	<1%
12	journal.unika.ac.id	<1%
13	www.tojet.net Internet Source	<1%
14	link.springer.com	<1%
15	WWW.SCIENCE.gov Internet Source	<1%
16	Merle Taimalu, Piret Luik. "The impact of beliefs and knowledge on the integration of	<1%

beliefs and knowledge on the integration of technology among teacher educators: A path

analysis", Teaching and Teacher Education, 2019 Publication

17

ro.ecu.edu.au

<1 %

Exclude quotesOffExclude bibliographyOn

Exclude matches Off