APPENDIX 1

Translatery List

	Translatery List						
No	Surah/Verse	Indonesian	English				
1	وَمِنْ ءَايَتِهِ عَلَقُ ٱلسَّمَاوَتِ	22. "Dan di antara tanda- tanda kekuasaan Nya ialah menciptakan langit	And among His sihns is the creation of the creation of the				
	وَٱلْأَرْضِ وَٱخْتِلَكُ	dan bumi dan berlain- lainan bahasamu dan	heavens and the earth, and the				
	أُلْسِنَتِكُمْ وَأُلُونِكُمْ إِنَّ فِي	warna kulitmu. Sesungguhnya pada yang	variation in your languages, and your				
	ذَلِكَ لَآيَتٍ لِّلْعَلِمِينَ شَ	demikian itu benar-benar terdapat tanda-tanda bagi orang yang mengetahui".	colours; verily in that are Signs for those who know.				
2	سُبْحَانَ ٱلَّذِي خَلَقَ ٱلْأَزْوَاجَ	36. Maha suci Tuhan yang telah menciptakan pasangan-pasangan	Glory be to Him Who created all the sexual pairs, of that				
	كُلَّهَا مِمَّا تُنْبِتُ ٱلْأَرْضُ وَمِنْ	semuanya, baik dari apa yang ditumbuhkan oleh	which the earth groweth, and				
	أَنفُسِهِمْ وَمِمَّا لَا يَعْلَمُونَ ١	bumi dan dari diri mereka maupun dari apa yang tidak mereka ketahui.	themselves, and of that which they know not!				
3	يَنَأَيُّهَا ٱلرَّسُولُ بَلِّغُ مَآ أُنزِلَ	67.wahai Rasul sampaikan apa yang telah diturunkan	Messenger, announce that which				
	إِلَيْكَ مِن رَّبِكَ وَإِن لَّمْ تَفْعَلُ	Tuhanmu kepadamu jika tidak engkau lakukan (apa	has been revealed to you from your Lord,				
	فَمَا بَلَّغْتَ رِسَالَتَهُ وَٱللَّهُ	yang diperintakan itu) berarti engkau tidak menyampaikan	and if you do not, then you have not conveyed His				
	يَعْصِمُكَ مِنَ ٱلنَّاسِ ۚ إِنَّ ٱللَّهَ	amanatNya. Dan Allah memelihara engkau dari	message. And Allah will protect you from				
	لَا يَهْدِي ٱلْقَوْمَ ٱلْكَافِرِينَ ١	(gangguan) manusia. Sungguh, Allah tidak memberi petunjuk kepada orang-orang kafir.	the people. Indeed, Allah does not guide the disbelieving people.				

Al-Qur'an Terjemahan Indonesia Inggris, 2008. Solo, Indonesia: Qomari

THE RESEARCH LOCATION

A. Description of The Research Location

1. Brief History of MTsN Aluh-Aluh.

Education has an important role in the progress of a nation because education is a tool to educate the people. According to administration staff, document and based MTsN Aluh-Aluh which is located on It is located on Jln. Jambu Burung, Beruntung Baru Subdistrict Banjar Regency Kalimantan Selatan.

This institution is used to namely Islamic Teacher Education, and was established on 01 Januari 1965. In 1978 this institution replaced the name became MTs Al-Irsyad Jambu Burung, then, on 25 November 1995 was legitimated and based on the Letter of decree of Minister Religion Affair Number 515 A 1995 on 06 March 1996 became MTsN Aluh-Aluh.

Teaching and learning at MTsN Aluh-Aluh goes on as follows:

- a. Monday-Thursday, from 07.30 am 14.00 pm.
- b. Friday, from 07.30 am 11.00 am.
- c. Saturday, from 07.30 am 14.00 pm.

Meanwhile, there are extracurricular activities, which are done at MTsN Aluh-aluh as follows:

- a. Speech (Muhadharah)
- b. Maulid Habsyi
- c. Rebana
- d. Scout
- e. Sport and art

1. School Facilities of MTsN Aluh-aluh

MTsN Aluh-aluh has facilities for supporting teaching and learning process as white board, LCD, library, and etc, but the head master of MTsN, H.

Rusli, S.Pd always tries to get good facilities of MTsN Aluh-aluh can be seen in appendix 2.

 Description about Teachers, Administration, Staff and Students Population of MTsN Aluh-aluh academic year 2016/2017.

a. Teachers

MTsN Aluh-aluh has 27 teachers from different educaton background. Almost of them are University Graduated. To more details about the description of the teachers at MTsN Aluh-aluh can be seen in appendix 3.

Based on the documentary of administration staff of MTsN Aluh-aluh, it can be known that there are 2 English teachers at MTsN Aluh-aluh. More information can be seen in appendix 4.

b. Administration staff

The administration Staff of MTsN Aluh-aluh are 2 people, for more information about them can be seen in appendix 5.

c. Students

The number of students at MTsN Aluh-aluh in Academic year 2016/2017 are 200 students. They are divided into 9 classes, ninth class consists of 3 classes, eight class consists of 3 classes, and seventh class consists of 3 classes. The number of ninth grade students are 71 students, eight consist of 73 students and seventh class includes 56 students. For more information about them, it can be seen in appendix 5.

Educator and Education

No.	Name of teacher	Position	Subject		
1.	Drs. H. Rusli	Headmaster	_		
2.	Mukhdar, S. Pd	Representative	<u> </u>		
3.	H. Ah. Nabhan, S.Pd	Administration	-		
4.	Masyhur, S. Pd	Teacher	Social Science		
5.	H. Samsul Bahri, S. Pd, M. Pd	Teacher	Indonesian		
6.	Safuani, S. Pd. I	Teacher	Mathematics		
7.	Mujibatunnisa, S. Pd	Teacher	Mathematics		
8.	Drs. Ahmad Murjani	Teacher	Islamic Culture History		
9.	Masitah, S. Ag	Teacher	Behavior Believe		
10.	Hj. Shafiah, S. Ag	Teacher	Indonesian		
11.	M. Busiri, S. Ag	Teacher	Hadis's Koran		
12.	Hj. Muhdiyah, S. Ag	Teacher	Behavior Believe		
13.	Ummi Mahmudah, S. Ag	Teacher	Islamic Culture		
			History		
14.	Hindun, S. Ag	Teacher	Hadis's Koran		
15.	Muhammad Zain, S. Pd. I	Teacher	Fiqih		
16.	Fahmi Khairuddin, S. Pd	Teacher	English		
17.	Drs. Arbain	Teacher	Civic Education		
18.	H. Salahuddin	Teacher	Arabic		
19.	Kastaniah, S. Pd	Teacher	Artistry		
20.	Hj. Artimas, S.Pd	Teacher	Mathematics		
21.	Harmini, S. Pd	Teacher	Local content		
22.	Fathurrahman, S. Pd. I	Teacher	Sport		
23.	Inderiani, S. Pd	Teacher	English		
24.	Kholdani, S. Pd	Teacher	Sport		
25.	Salamat, S. Pd	Teacher	Counselling		
			Guidance		
26.	Norhadie, S.Pd. I	Administration	-		
27.	Ahmad Rumambie, S. Pd. I	School Keeper	-		
28.	Rahimullah	Security	-		

The English Teacher at Madrasah Tsanawiyah Aluh-aluh

No.	Name	Position
1.	Fahmi Khairuddin, S. Pd	English Teachers of class VII
2.	Inderiani, S. Pd	English Teachers of class VII & IX

The Facilities at Madrasah Tsanawiyah Aluh-aluh

No.	Facility	Amount	Condition
1.	Classroom	9	Good
2.	Office	1	Good
3.	Laburaturium	2	Good
4.	Library	1	Good
5.	Headmaster Room	1	Good
6.	School Health Unit	1	Good
7.	Teachers' Toilet	2	Good
8.	Students' Toilet	3	Good
9.	Mosque	2	Good
10.	Cooperation/Shop	1	Good

The questions to interview The Teacher

The questions are continuality and will be developed by the teacher answer. Therefore, there are only 7 main questions.

- 1. Do you know work in pair technique?
- 2. How do you know work in pair technique?
 - University
 - Training
 -
- 3. Do you use work in pair technique in your class?
 - If yes, how often?
 - If no, why? And what are the difficulties?
- 4. How is the students' response if you use work in pair technique?
- 5. What methods do you usually use to teach English, especially in teaching speaking?
- 6. In your opinion, what is the best method in teaching English, especially in teaching speaking?
- 7. What do you do in your class to be active and the student being addicted to English lesson?

CURRICULUM VITAE

1. Name : Masniah Widyastuti

2. Place and Date of Birth : Kandangan, September, 15 th 1992

3. Religion : Islam4. Nationality : Indonesian5. Marital Status : Married

6. Address : Jl. Ir Phm Noor Gg. Berkat Bersama Rt. 028, Rt.

02, No. 08, Kel. Pelambuan Kec. Banjarmasin

Barat

7. Education : a. SDN Lawahan graduated in 20.7

b. MTs. Aluh-aluh graduated in 2008c. MAN 3 Martapura graduated in 2011

d. S1 English Department, IAIN Antasari

Banjarmasin 2016 (until now)

8. Family:

a. Father

1) Name : H. Abdul Hamid

2) Occupation : Farmer

b. Mother

Name
 Hj. Badriyah
 Occupation
 Housewife
 Husband
 Rizqi Fadhilah
 Son
 Alif Hafizh

Banjarmasin, 22 <u>Rabiul Awal 1436H</u>

December 22nd 2015 A.D

Masniah Widyastuti

Observation sheet for teacher's activity

No	Teacher participation	Meeting I		Meeting II		Meeting III	
	Parameter Parame		No	Yes	No	Yes	No
1	Make lesson plan	V		V		V	
2	Check the student's attendance	V		V		V	
3	Tell the aim of study	V		V		V	
4	Teacher introduces the topic that will be taught.	1		1		1	
5	Brainstorming, apperception, and motivation	√		√		V	
6	Teacher gives clear instruction	V			V	V	
7	Teacher presents an example of work in pair technique	1		1		1	
8	Teacher can build interaction between students	1		1		V	
9	Teacher can involve all students in teaching and learning activity	V		V		V	

Table continue

No	Teacher participation	Meeting I		Meeting II		Meeting III	
110		Yes	No	Yes	No	Yes	No
10	Teacher uses the media to support her	V		$\sqrt{}$		V	
	teaching						
11	Teacher uses the appropriate media	1		$\sqrt{}$		√	
	when she teach						
12.	Teacher asks students to perform in front of the class.	1		√		V	
13	Teacher gives support to students to implement the material and get used to in daily life.	V		√		√	
14	Teacher does evaluation and reflection in teaching and learning	1		V		V	

LESSON PLAN

SMP : MTsN Aluh-Aluh

Subject : English

Class / Semester : IX/1

Year : 2016/2017

Time allocation : 2 x 40'

Competence standard:

SPEAKING

Giving meaning in transactional and interpersonal conversation simple short spoken to interact with surroundings area

Basic competence:

Comprehend and response to simple transactional (to get things done) and interpersonal (to socialiszation) short conversation by using many kind of spoken language in accurate, fluent to interact with surroundings area about asking repetition.

I. Learning Purpose:

At the end of learning process, the students are able to:

Giving expression about asking repetition

II. Learning Subject

- 1. The Expressions
- a. Giving expression about asking repetition

Asking for repetition

FORMAL

- Excuse me,
- I didn't hear what you said
- Pardon me
- What did you say?
- Could you repeat that?
- I beg your pardon

INFORMAL

- Sorry
- What
- I didn't hear you
- What did you say?
- I didn't catch what you said

III. Learning Methode:

- 1. Learning Question
- 2. Modelling
- 3. Practice
- 4. P-P-P

IV. Acvtivty of Learning

- a. Preface activity
 - 1. The students response to teacher's questions to build clannish atmosphere.
 - 2. The students response to teacher's question about attendance
 - 3. Active participating in learning process
 - The teacher gives some questions which related previous lesson with the next subject
 - 5. The teacher explains the learning purpose or basic competence that will be achieved
 - 6. The teacher gives the subject range and its assessment

b. Core Activity

- 1. Student asks about how to express asking repetition
- 2. Student asks about the asking, giving certainly dialogue
- 3. Students in pair are given a role card
- 4. Student makes simple sentence related to the role card
- 5. Student practices asking, giving certainly in spoken
- 6. Student performances a dialogue in pair in front of the class

c. Last activity

- 1. Student listens to the node about subjects that learned by teacher
- Student gives reflection/comment about the subject that already comprehended, and please subject or not
- 3. Student are given structured task to strengthened the competence

- 4. Student listens to teacher's expectations and advice
- 5. Prepare the next subject

V. Learning Sources

- 1. English in Focus 2
- 2. Role card
- 3. Dictionary
- 4. LKS Galileo

VI. Structured assigment

Student performances a dialogue in front of the class

VII. Assessment

Competence achievement: Asking and giving certainly

Assessment

Technical form

Performance

Instrument : Perform s dialogue in front of the class

base on the role card

Criteria for assessment

NO	Aspect (Conversation)		Score
1	a. Comprehension (Structure	of	1-10
	conversation)		1-15
	b. Grammar		1-15
	c. Pronunciation		
2	Total score		40 (result)

Note result : Obtained score / max x 100 = Score

Score Categories :

A (8-9) : very good

B (7-8) : Good

C (6-7) : less good

D (5-6) : Bad

Banjarmasin, 9 November 2016

Mengetahui

Indreani, S.Pd

LESSON PLAN

SMP : MTsN Aluh-Aluh

Subject : English

Class / Semester : IX/1

Year : 2016/2017

Time allocation : 2 x 40'

Competence standard:

SPEAKING

Giving meaning in transactional and interpersonal conversation simple short spoken to interact with surroundings area

Basic competence:

Comprehend and response to simple transactional (to get things done) and interpersonal (to socialization) conversation by using many kind of spoken language in accurate, fluent to interact with surroundings area about asking, giving certainly and doubt.

I. Learning Purpose:

At the end of learning process, the students are able to:

Giving expression about asking and giving certainly

Giving expression and responding doubt.

Caracter Building:

1. Trustworthines

- 2. Respect
- 3. Diligence
- 4. Responsibility
- 5. Courage

II. Learning Subject

- 1. The Expressions
- 2. Asking, giving dan express certainty

Asking for certainty:

- Really?
- Are you sure?
- Are you certain?
- Are you really certain about that, Sir?
- I.m sure about it

Giving certainty:

- I'm quite sure that she will come soon.
- I'm absolutely sure about the news
- I have no doubt about it
- I'm absolutely certain that he told me the truth.
- Certainly/definitely

Express uncertainty:

- I'm not sure that...
- I am not certain...
- It could not be that..

- It's very unlikely that...
- I hesitate...
- I'am afraid it won't

Expressing doubt

- I'm afraid I'm not sure
- Sorry, I'm not sure about that
- I'm doubtful
- I doubt it
- I'm not really sure that he told me the truth

Responding to doubt

- Please don't worry
- Everything will be fine
- Don't be worried to much
- Next time better
- I think you don't need to be worried about it

Conversations

Ichan: Anang told me that his father is going to buy him a car. Is that

true?

Handy: I'm sure he told you the truth. I heard his father mentioned about

it.

Anang: Are you sure about that?

Handy: Absolutely. I was there when his father mentioned about it.

Anang: unbelieveable. He was just a kid.

III. Learning Methode:

- 1. Learning Question
- 2. work in pair
- 3. Modelling
- 4. Practice

IV. Activity

a. Preface Activity

- The students response to teacher's questions to build clannish atmosphere.
- 2. The students response to teacher's questions about attendanc
- 3. Active participating in learning process.
- 4. The teacher gives some questions which related previous lesson with the next subject.
- 5. The teacher explains the learning purpose or basic competence that will be achieved.
- 6. The teacher gives the subject range and its assessment.

b. Core Activity

- Student asks about how to express asking, giving certainly in custom/, tradition.
- 2. Student asks about the asking, giving certainly dialogue
- 3. Students in pair are given a role card.
- 4. Student makes simple sentence related to the role card.
- 5. Student practices asking, giving certainly in spoken.

6. Student performances a dialogue in pair.

in front of the class

c. Last activity

1. Student listens to the node about subjects

that learned by teacher.

2. Student gives reflection/comment about the subject that already

comprehended and please subject or not.

3. Student are given structured task to strengthened

the competence.

- 4. Student listens to teacher's expectations and advice.
- 5. Prepare the next subject.

V. Source of Material

- 1. English in Focus 2
- 2. Role card
- 3. Dictionary
- 4. LKS Galileo

VI. Structured assignment

Student performances a dialogue in front of the class

VII. Assessment

Competence achievement indicator

Asking and giving certainly

Assessment

Technical form : Performance

Instrument : Perform s dialogue in front of the class base

on the role card

Criteria for assessment

NO	Aspect (Conversation)	Score
1	d. Comprehension (Structure of	1-10
	conversation)	1-15
	e. Grammar	1-15
	f. Pronunciation	
2	Total score	40 (result)

Note result : Obtained score / $\max x 100 = Score$

Score Categories:

A (8-9) : very good

B (7-8) : Good

C (6-7) : less good

D (5-6) : Bad

Banjarmasin, 17 November 2016

Mengetahui

Indreani, S.Pd

LESSON PLAN

School : MTsN Aluh-Aluh

Subject : English

Theme : Be Creative!

Topic : Expression to show attention and admiration

Macro Skill : Speaking

Sub skill : pronunciation and grammar

Time allocation : 2 x 40 Minutes

Class/semester : IX/I

Academic year : 2016/2017

A. Standard Competence

3.1 Speaking

Express the meaning of the conversation short oral transactional simple to interact in the context of everyday life

B. Basic Competence

3.2 Expressing meaning in conversation transactional (to get things done) and interpersonal (social) using a variety of short simple spoken language accurately, smoothly, and thanked to interact in the context of daily life involves speech

act: showing concern, and expressed admiration.

C. Indicator of Competence Attainment

- 1. Asked and answered about the show that contains the value of caring attention to others
- 2. Asked and answered about the admiration that contains the value of respect for others
- 3. Responding transactional and interpersonal conversation

Expected student's Characters

- Curiosity / enthusiast
- Social Care
- Appreciate achievement

D. Goal of Learning

First, students find and understand function of expression to show attention and admiration that contains the value of social care and appreciate the achievement. Second, student can express and response the expression to show attention and admiration with curiosity.

E. Learning Materials

English in focus (page 52)

- ***** Expression to show attention
- Expression to show admiration

F. Learning Method and Technique

- ♣ Approach : Contextual Teaching and Learning (CTL).
- ♣ Learning Strategy : Communcative Language Teaching (CLT)

G. Learning Activity Steps

1. Beginning Activity (10')

- A Say greeting warmly to the students when come into classroom (well manared and care as the applied characters).
- * Check the students attendance (dicipline and diligent as the applied characters).
- ♣ Linking the material / competencies to be learned by the characters.
- ♣ With reference to the syllabus, lesson plans and teaching materials, delivering grain character to be developed in addition to those associated with the SK / KD
- * Students discuss the questions listed in the textbook.

2. Main Activity (60')

a. Exploration

In exploration activity, teacher:

- ♣ Give the stimulus by giving the materials about how expression to show attention and admiration by enthusiast and caring containing the value of caring for others, and respect for others.
- ♣ Discuss the materials about how expression to show attention and admiration with the student together by enthusiast (Book: English learning materials in English in Focus page 52 about the ways how expression to show attention and admiration formally and non formally)

b. Elaboration

In elaboration activity, teacher:

- A Showing videos of native speakers associated with the topic (expression to show how attention and admiration), and ask students to listen to the video properly.
- Ask students to name the sentences that show expression to show attention and admiration that is mentioned in the video.
- A Provide opportunities for students to be able to ask about things that do not understand the material, the teacher before proceeding to the next stage.
- ♣ Facilitate students through giving an exercise. It's make a short conversation in pairs (consist of 2 students) that express how expression to show attention and admiration.
- ♣ Facilitate students as a counselor that can help them and allows them to ask their difficulties warmly. Student will feel safe.
- ♣ Support the student so that they will not be afraid to practice and act according to their own conversation that express how expression to show attention and admiration.

♣ Facilitate the students to present the conversation in front of class orally and without read the script by enthusiast.

c. Confirmation

In confirmation activity, teacher:

- A Give a feedback to the students by giving positive reinforcement verbally or nonverball, for students who have finished their exercise well. Students will feel that they are appreciated by teacher.
- Give a confirmation to the student's exercise result that has already done by them.
- Give a confirmation to the students who has not able or who are less of participation actively about the ways expression to show attention and admiration. Students will not embarrassed and sad.
- ♣ Between the teacher and the students each other can share communicatively in asking/answer form about things that have not known by the students that are related with expressing of how expression to show attention and admiration.

3. Final Activity (10')

- * Students are asked to review from the material about the expression to show attention and admiration.
- ♣ The teacher and students do a reflection to the activities that have done already.
- A Students are given homework by the teacher that is related with expressing of how expression to show attention and admiration. the students have to memorize a dialogue (teacher-made dialogue)
- ♣ Tell the learning plan for next meeting.
- Close the teaching and learning process and say good bye.

H. Learning Source

- a. English in focus for Junior High School Students Year IX, page 52
- b. Video
- c. CD
- d. Dictionary
- e. Worksheet
- f. OHP/LCD
- g. Classroom environment (real object in the classroom)

I. Assessment

♣ Technique : Oral test

♣ Instrument Form : Conversation in pairs

Example of instrument

Students, please make a short conversation use expression to show attention and admiration, and then, practice it in front of the class.

Expression to show attention and admiration

Vita: I brought some sandwiches. Do you want some? (she hands a sandwhich to Nelly)

Nelly: Thank you. (Nelly takes the sandwich). It's very delicious. *Fantastic taste*.

Vita: I made them by self.

Nelly: Really? Tell me how to make them.

Vita: Ok. First, take two slices of bread. Put a slice of butter on each slice. Then cut some cheese into slices.

Nelly : uh...uh... and then?

Vita: After that, place the cheese slices on a piece of bread.

Finally, put the other piece of bread on top.

Criteria for assessment

NO	Aspect (Conversation)		Score
1	g. Comprehension (Structure	of	1-10
	conversation)		1-15
	h. Grammar		1-15
	i. Pronunciation		
2	Total score		40 (result)

Note result: Obtained score / max x 100 = Score

Score Categories:

A (8-9) : very good

B (7-8) : Good

C (6-7) : less good

D (5-6) : Bad

Banjarmasin, 23 November 2016

Mengetahui

Indreani, S.Pd

The pictures of teaching and learning process using work in pair technique in class Ninth MTsN Aluh-Aluh











REFERENCES

- Arikunto, S. (2015). Prosedure Penelitian. Jakarta: PT. Rineke Cipta.
- Azwar, S. (2009). *Metode Penelitian*. Yogyakarta: Pustaka Belajar.
- Bailey, M.K and Savage, L. (1994). New Ways in Teaching Speaking . Alexandria.
- Brown, H. D. (2001). *Principles of Language Learning and Teaching*: San Fransisco State University.
- Burns, Robert. (1994). *Introduction to Research Methods*. Pearson Education Australia.
- Byrne, D. (1987). Techniues for Classroom Interaction. London: Longman
- Elizabert E. barkley. (2012). *Collaborative learning technique*. Bandung. Nusa Media.
- Hance, G. K & Ralph, C. D.(1995). *Principle of Speaking*. Belmont California: Wordsworth Publishing company.
- Harmey Jeremy. (1987). *The Practice of English Language Teaching*. London: Longman.
- -----(1998). How to Teach English, An Introduction to Practice of English Language Teaching: Adison Wesley Longman.
- McDonough, J and Shaw, C (1993). Materials and Methods in ELT. Blackwell: Oxford University Press.
- Richard, Jack C. (2006). *Communicative Language Teaching Today*. Cambridge University Press.
- Sarwono, J. (2006). *Metode Penelitian Kualitatif dan Kuantitatif*. Yogyakarta: Graha Ilmu.
- Slavin E. Robert. (2005). *Cooperative learning*. London. Allymand bacon.
- Sugiyono. (2010). Metode Penelitian Pendidikan. Bandung: Alfabeta.
- -----(2015). Metode Penelitian Pendidikan. Bandung: Alfabeta.
- Thomas, A (1987). Classroom Interaction. Oxford: University Press.

Tompkin and Friends quoted by Rahayu. (1999). *Speaking Skill Success*. London: Mac Milan Press.



KEMENTERIAN AGAMA REPUBLIK INDONESIA INSTITUT AGAMA ISLAM NEGERI ANTASARI FAKULTAS TARBIYAH DAN KEGURUAN BIRO SKRIPSI

Jalan Jenderal Ahmad Yani KM, 4.5 Banjarmasin Telepon (0511) 3253939 Faksimile (0511) 3274492

Email: fik.antasari ii gmail.com Web: www.fik.iuin-antasari.ac.id 25 Oktober 2016

Nomor : B- 516/In.01/II.2.18/TL.00/10/2016

Lamp -

Hali : Surat Persetujuan Judul

Kepada Yth. Sdr (i) Masniah Widyastuti NIM. 1101240622 Mahasiswa Jurusan PBI di Banjarmasin

Assalamu'alaikum, Wr. Wb.

Berdasarkan hasil sidang tanggal 22 Agustus 2016 tentang persetujuan Judul Skripsi demikian pula setelah kami mengadakan penelitian dan peninjauan seperlunya terhadap Proposal Skripsi Sdr (i), dengan ini kami menyatakan dapat menerima/menyetujul judul skripsi Sdr (i) yang berbunyi:

THE USE OF ACCURACY WORK IN PAIRS IN TEACHING AND LEARNING ENGLISH AT NINE GRADE OF MTSN ALUH-ALUH JAMBU BURUNG SCHOOL YEAR 2016/2017

Menunjuk Bapak Drs. Saadillah M.Pd. sebagai Dosen Pembimbing.

Demikian agar sdr (i) segera menghubungi pembimbing untuk konsultasi selanjutnya.

Wassalamu'alaikum, Wr. Wb.

RAT Wakil Dekan Bidang Akademik

1 Jannah

296912011994032005



KEMENTERIAN AGAMA REPUBLIK INDONESIA INSTITUT AGAMA ISLAM NEGERI ANTASARI FAKULTAS TARBIYAH DAN KEGURUAN BIRO SKRIPSI

Jalan Jenderal Ahmad Yani KM, 4,5 Banjarmasın Telepon (0511) 3253939 Faksimile (0511) 3274492 Email: fik antasəri@gmail.com Web. www.fik iain-antasəri.ac.id

01 desember 2016

Nomor: 741/In.01/III.2.q/12/2018

Lamp : -

Hal : Perubahan Judul Skripsi

Kepada Yth, Sdr (i) Masniah Widyastuti NIM, 1101240622 Mahasiswa Jurusan PBI di Banjarmasin

Assalamu'alaikum, Wr. Wb.

Berdasarkan usulan dari Dosen Pembimbing Skripsi tentang perubahan Judul Skripsi, demikian pula setelah kami mengadakan penelitian dan peninjauan seperlunya terhadap Proposal Skripsi Sdr (i), dengan ini kami menyatakan dapat menyetujui judul skripsi Sdr (i) yang semula berbunyi:

THE USE OF ACCURACY WORK IN PAIRS IN TEACHING AND LEARNING ENGLISH AT NINETH GRADE MTSN ALUH-ALUH JAMBU BURUNG SCHOOL YEAR 2016/2017

Berubah menjadi:

THE USE OF ACCURACY WORK IN PAIRS TEACHING SPEAKING AT NINETH GRADE OF MTSN ALUH-ALUH ACADEMIC YEAR 2016/2017

Menunjuk:

- Bapak Drs. Saadillah M.Pd sebagai Dosen Pembimbing Bidang Konten dan Metodologi.
- Ibu Nani Hizriani M.A sebagai Dosen Pembimbing Bidang Bahasa dan Téknik Penulisan.

Demikian agar Sdr (i) segera menghubungi pembimbing untuk konsultasi selanjutnya.

Wassalamu'alaikum, Wr. Wb.

An. Wakil Dekan Bidang Akademik

Rajhanaru/Jannah Nigo 196912011994032005



KEMENTERIAN AGAMA REPUBLIK INDONESIA INSTITUT AGAMA ISLAM NEGERI ANTASARI FAKULTAS TARBIYAH DAN KEGURUAN BIRO SKRIPSI

Julun Jenderul Ahmad Yani KM, 4,5 Banjarmasın Telepon (0511) 3253939 Faksimile (0511) 3274492 Email: fik antasari a gmail.com Web: www.fik.iain-antasari.ac.id

SURAT KETERANGAN Nomor: B-514 /ln.01/III.2.18/TL.00/09/2016

Yang bertanda tangan di bawah ini, menerangkan bahwa:

Nama : Masniah Widyastuti

NIM : 1101240622

Jurusan/Prodi : Pendidikan Bahasa Inggris

: Jalan Ir. PHM Noor Gg. Berkat Bersama Rt. Alamat

28 Rw. 04 No. 08 Banjarmasin Barat

adalah benar telah melaksanakan Seminar Desain Operasional Skripsi yang berjudul:

THE USE ACCURACY WORK IN PAIRS IN TEACHING AND LEARNING ENGLISH AT NINE GRADE OF MTsN ALUH-ALUH JAMBU **BURUNG SCHOOL YEAR 2016/2017**

Pada Hari/Tanggal : Kamis, 22 September 2016

Tempat : Lokal 1.22

Demikian surat keterangan ini dibuat, untuk dipergunakan sebagaimana mestinya.

Banjarmasin, 29 September 2016

96912011994032005



KANTOR KEMENTERIAN AGAMA KABUPATEN BANJAR

Jaian Sekumpul No, 19 Martapura Kode Pos 70614 Teipon (0511)4721249 Faximile (0511)47211249 Email:banjarkalsel@kemenag go.ld

Nomor

: B-356/Kk-17-03-1/TL.00/10/2016

Martapura, 20 Oktober 2016

Lampiran

Perihal

: Izin Riset

Kepada Yth:

Dekan Fakultas Tarbiyah dan Keguruan

IAIN Antasari

Di-

Banjarmasin.

Assalamu'alaikum Wr.Wb.

Sehubungan dengan surat saudara Nomor : 1283/in.01/iii.2a/10/2016, tanggal 19 Oktober 2016 tentang Penelitian dalam rangka penyusunan Skripsi :

: MASNIAH WIDYASTUTI

NIM

: 1101240622

Semester Jurusan

: XI (Sebelas)

: PBI

Alamat

; Jl. Ir. PHM Noor Gg, Berkat Bersama Rt.028 B No.08

Pelambuan Banjarmasin Barat

Judul Skripsi

THE USE OF ACCURACY WORK IN PAIRS IN TEACHING

AND LEARNING ANGLISH AT NINETH GRADE OF MTsN ALUH-ALUH JAMBU BURUNG SCHOOL YEAR

2016 / 2017

Lama Penelitian : 2 Bulan

Dari tanggal

: 24 Oktober s.d. 24 Desember 2016

Pada prinsipnya kami dapat menyetujul riset tersebut dengan ketentuan

sebagai berikut :

1. Tidak mengganggu proses belajar siswa.

2. Menyampaikan laporan hasil penelitian pada Kantor Kementerian Agama Kabupaten Banjar.

Demikian izin penelitian ini diberikan untuk dipergunakan sebagaimana mestinya.

> epala Kantor Kementerian Agama patenBanjar

- 1. Kepala Kanwil Kementerian Agama Prov.Kal-Sel
- 2. Kepala MTsN Aluh-aluh Jambu Burung
- Mahasiswa yang bersangkutan.



KEMENTERIAN AGAMA REPUBLIK INDONESIA KANTOR KEMENTERIAN AGAMA KABUPATEN BANJAR MADRASAH TSANAWIYAH NEGERI ALUH ALUH

Alamat : Ds Jambu Burung Kec. Beruntung Baru Kab. Banjar Kai-sel Kode Pos 70655 Emil. <u>mtsnaluhaluh@gmail.com</u> **2** 081348790661 Kailmantan Selatan - Indonesia

SURAT KETERANGAN No: B-443/ Mts.17.03.07/ TL.00/ 12/ 2016

Saya yang bertanda tangan dibawah ini :

Nama

: Drs. H. RUSLI

NIP

: 195909241992011001

TTL

: Banjarmasin, 24 September 1959

Pangkat/Gol

: Pembina/ IV a

Jabatan

: Kepala Madrasah

Unit Kerja

MTs Negeri Aluh Aluh di Jambu Burung

Menerangkan dengan sebenarnya bahwa:

Nama

: MASNIAH WIDYASTUTI

NIM

: 1101240622

Jurusan

: PBI

Alamat

: Jl. IR PHM Noor Gg. Berkat Bersama RT,028

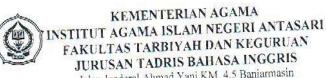
No.08 Pelambuan Banjarmasin Barat.

Benar-benar telah melaksanakan Riset/ Penelitian Ilmiah dalam rangka pengumpulan data untuk penyusunan Skripsi Sarjana S1 dengan Judul "THE USE ACCURACY WORK IN PAIRS IN TEACHING AND LEARNING ENGLISH AT NINETH GRADE OF MTSN ALUH ALUH JAMBU BURUNG SCHOOL YEAR 2016/ 2017", yang dilaksanakan selama 2 bulan dari tanggal 24 Oktober 2016 sampai dengan tanggal 15 Desember 2016.

Demikian Surat Keterangan ini kami sampaikan untuk dapat dipergunakan sebagaimana mestinya.

u Purung, 15/Desember 2016

95909241992011001



Jalan Jenderal Ahmad Yani KM, 4,5 Banjarmasin Telepon (0511) 3253939 Faksimile (0511) 3274492 Email: ftk.antasari@gmail.com Web: www.ftk.iain-antasari.ac.id

CATATAN KONSULTASI BIMBINGAN SKRIPSI

1. Nama Mahasiswa

: Masniah Widyastuti

2. NIM

: 1101240622

3. Jurusan

: Tadris Bahasa Inggris (TBI)

4. Judul Skripsi

: The use of Accuracy Work in Pairs in Teaching and Learning English at Nine Grade of MTsN Aluh-aluh

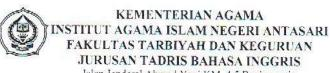
Jambu Burung School Year 2016/2017

5. DosenPembimbing

: Drs. Saadillah M.Pd

10	CATATAN PEMBIMBING
1.	I all the book round est. Later
	Bout the real find a rufi
2_	Revise sme (with eatingue)
}	Continue with
C	Sept 29, 2016

- 1. Setiapkonsultasi, lembarancatataniniharusdibawauntukdiisiolehpembimbing
- 2. Konsultasiberikutnyaharusmembawalembaranbaru yang masihkosong



Jalan Jenderal Ahmad Yani KM. 4,5 Banjarmasin Telepon (0511) 3253939 Faksimile (0511) 3274492 Email: ftk.antasari@gmail.com Web: www.ftk.iain-antasari.ac.id

CATATAN KONSULTASI BIMBINGAN SKRIPSI

1. Nama Mahasiswa : Masniah Widyastuti

2. NIM : 1101240622

3. Jurusan : Tadris Bahasa Inggris (TBI)

4. Judul Skripsi : The use of Accuracy Work in Pairs in Teaching and

Learning English at Nine Grade of MTsN Aluh-aluh

Jambu Burung School Year 2016/2017

5. DosenPembimbing : Nani Hizriani, M.A.

O		CATATAN PEMBIMBING
	0	Background of you run
	2	Chapter 1)
)	Add some fluores track le Eyel at Second school.
	2)	Det Sprac Vs Met Vs Feel provide observat Sheet
	3	
		Nop 2016 /

- 1. Setiapkonsultasi, lembarancatataniniharusdibawauntukdiisiolehpembimbing
- 2. Konsultasiberikutnyaharusmembawalembaranbaru yang masihkosong

KEMENTERIAN AGAMA INSTITUT AGAMA ISLAM NEGERI ANTASARI FAKULTAS TARBIYAH DAN KEGURUAN JURUSAN TADRIS BAHASA INGGRIS

Jalan Jenderal Ahmad Yani KM, 4,5 Banjarmasin Telepon (0511) 3253939 Faksimile (0511) 3274492 Email: ftk.antasari@gmail.com Web: www.ftk.iain-antasari.ac.id

CATATAN KONSULTASI BIMBINGAN SKRIPSI

1. Nama Mahasiswa

: Masniah Widyastuti

2. NIM

: 1101240622

3. Jurusan

4. Judul Skripsi

: Tadris Bahasa Inggris (TBI)

: The use of Accuracy Work in Pairs in Teaching and Learning English at Ninth Grade of MTsN Aluh-aluh

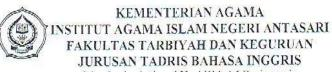
Academic Year 2016/2017

DosenPembimbing II

: Nani Hizriani M.A

)	CATATAN PEMBIMBING
	10 Give intro lepore you quote oth
	(1) Use academic Estyl. & Folish sara
	(3) Pars- consults mini- 3
	Suntines. (1) Y explanat in Chapt 10
	(y) your explanat in chapt is should part form - land on
	(5) you observatu. Include all the appendice.
	photo etc Res 20016

- $1. \quad Setiapkon sultasi, lembaran catatan iniharus dibawa untuk diisi oleh pembirm bing$
- 2. Konsultasiberikutnyaharusmembawalembaranbaru yang masihkosong



Jalan Jenderal Ahmad Yani KM. 4,5 Banjarmasin Telepon (0511) 3253939 Faksimile (0511) 3274492 Email: ftk.antasari@gmail.com Web: www.ftk.iain-antasari.ac.id

CATATAN KONSULTASI BIMBINGAN SKRIPSI

1. Nama Mahasiswa

: Masniah Widyastuti

2. NIM

: 1101240622

3. Jurusan

: Tadris Bahasa Inggris (TBI)

4. Judul Skripsi

: The use of Accuracy Work in Pairs in Teaching and

Learning English at Nine Grade of MTsN Aluh-aluh

Jambu Burung School Year 2016/2017

5. DosenPembimbing

: Drs. Saadillah M.Pd

NO

CATATAN PEMBIMBING

ADR pro ex 23, 2016
ROTT pro des 23, 2016

- 1. Setiapkonsultasi, lembarancatataniniharusdibawauntukdiisiolehpembimbing
- 2. Konsultasiberikutnyaharusmembawalembaranbaru yang masihkosong